
SULLIVAN



Algebra & Trigonometry

Tenth Edition

To the Student

As you begin, you may feel anxious about the number of theorems, definitions, procedures, and equations. You may wonder if you can learn it all in time. Don't worry—your concerns are normal. This textbook was written with you in mind. If you attend class, work hard, and read and study this text, you will build the knowledge and skills you need to be successful. Here's how you can use the text to your benefit.

Read Carefully

When you get busy, it's easy to skip reading and go right to the problems. Don't ... the text has a large number of examples and clear explanations to help you break down the mathematics into easy-to-understand steps. Reading will provide you with a clearer understanding, beyond simple memorization. Read before class (not after) so you can ask questions about anything you didn't understand. You'll be amazed at how much more you'll get out of class if you do this.

Use the Features

I use many different methods in the classroom to communicate. Those methods, when incorporated into the text, are called "features." The features serve many purposes, from providing timely review of material you learned before (just when you need it) to providing organized review sessions to help you prepare for quizzes and tests. Take advantage of the features and you will master the material.

To make this easier, we've provided a brief guide to getting the most from this text. Refer to "Prepare for Class," "Practice," and "Review" on the following three pages. Spend fifteen minutes reviewing the guide and familiarizing yourself with the features by flipping to the page numbers provided. Then, as you read, use them. This is the best way to make the most of your text.

Please do not hesitate to contact us, through Pearson Education, with any questions, comments, or suggestions for improving this text. I look forward to hearing from you, and good luck with all of your studies.

Best Wishes! Michael Sullivan

Prepare for Class "Read the Book"

Feature	Description	Benefit	Page
Every Chapter Open	ner begins with		
Chapter-Opening Topic & Project	Each chapter begins with a discussion of a topic of current interest and ends with a related project.	The Project lets you apply what you learned to solve a problem related to the topic.	402
Internet-Based Projects	The projects allow for the integration of spreadsheet technology that you will need to be a productive member of the workforce.	The projects give you an opportunity to collaborate and use mathematics to deal with issues of current interest.	503
Every Section begin	ns with		
Learning Objectives	Each section begins with a list of objectives. Objectives also appear in the text where the objective is covered.	These focus your studying by emphasizing what's most important and where to find it.	423
Sections contain			
PREPARING FOR THIS SECTION	Most sections begin with a list of key concepts to review with page numbers.	Ever forget what you've learned? This feature highlights previously learned materia to be used in this section. Review it, and you'll always be prepared to move forward	
Now Work the 'Are You Prepared?' Problems	Problems that assess whether you have the prerequisite knowledge for the upcoming section.	Not sure you need the Preparing for This Section review? Work the 'Are You Prepared?' problems. If you get one wrong, you'll know exactly what you need to review and where to review it!	423, 434
Now Work PROBLEMS	These follow most examples and direct you to a related exercise.	We learn best by doing. You'll solidify your understanding of examples if you try a similar problem right away, to be sure you understand what you've just read.	430, 435
WARNING	Warnings are provided in the text.	These point out common mistakes and help you to avoid them.	456
Exploration and Seeing the Concept	These graphing utility activities foreshadow a concept or solidify a concept just presented.	You will obtain a deeper and more intuitive understanding of theorems and definitions.	418, 443
In Words	These provide alternative descriptions of select definitions and theorems.	Does math ever look foreign to you? This feature translates math into plain English.	440
Calculus	These appear next to information essential for the study of calculus.	Pay attention-if you spend extra time now, you'll do better later!	205, 407, 431
SHOWCASE EXAMPLES	These examples provide "how-to" instruction by offering a guided, step-by-step approach to solving a problem.	With each step presented on the left and the mathematics displayed on the right, you can immediately see how each step is employed.	334
Model It! Examples and Problems	These examples and problems require you to build a mathematical model from either a verbal description or data. The homework Model It! problems are marked by purple headings.	It is rare for a problem to come in the form "Solve the following equation." Rather, the equation must be developed based on an explanation of the problem. These problems require you to develop models that will allow you to describe the problem mathematically and suggest a solution to the problem.	447, 475

Practice "Work the Problems"

Feature	Description	Benefit	Page
'Are You Prepared?' Problems	These assess your retention of the prerequisite material you'll need. Answers are given at the end of the section exercises. This feature is related to the Preparing for This Section feature.	Do you always remember what you've learned? Working these problems is the best way to find out. If you get one wrong, you'll know exactly what you need to review and where to review it!	434, 440
Concepts and Vocabulary	These short-answer questions, mainly Fill-in-the-Blank, Multiple-Choice and True/False items, assess your understanding of key definitions and concepts in the current section.	It is difficult to learn math without knowing the language of mathematics. These problems test your understanding of the formulas and vocabulary.	434
Skill Building	Correlated with section examples, these problems provide straightforward practice.	It's important to dig in and develop your skills. These problems provide you with ample opportunity to do so.	434–436
Mixed Practice	These problems offer comprehensive assessment of the skills learned in the section by asking problems that relate to more than one concept or objective. These problems may also require you to utilize skills learned in previous sections.	Learning mathematics is a building process. Many concepts are interrelated. These problems help you see how mathematics builds on itself and also see how the concepts tie together.	436–437
Applications and Extensions	These problems allow you to apply your skills to real-world problems. They also allow you to extend concepts learned in the section.	You will see that the material learned within the section has many uses in everyday life.	437–439
Explaining Concepts: Discussion and Writing	"Discussion and Writing" problems are colored red. They support class discussion, verbalization of mathematical ideas, and writing and research projects.	To verbalize an idea, or to describe it clearly in writing, shows real understanding. These problems nurture that understanding. Many are challenging, but you'll get out what you put in.	
NEW! Retain Your Knowledge	These problems allow you to practice content learned earlier in the course.	Remembering how to solve all the different kinds of problems that you encounter throughout the course is difficult. This practice helps you remember.	439
Now Work Problems	Many examples refer you to a related homework problem. These related problems are marked by a pencil and orange numbers.	If you get stuck while working problems, look for the closest Now Work problem, and refer to the related example to see if it helps.	432, 435, 436
Review Exercises	Every chapter concludes with a comprehensive list of exercises to pratice. Use the list of objectives to determine the objective and examples that correspond to the problems.	Work these problems to ensure that you understand all the skills and concepts of the chapter. Think of it as a comprehensive review of the chapter.	499–501

Review "Study for Quizzes and Tests"

Feature	Description	Benefit	Page
The Chapter Revie	ew at the end of each chapter contains		
Things to Know	A detailed list of important theorems, formulas, and definitions from the chapter.	Review these and you'll know the most important material in the chapter!	497–498
You Should Be Able to	Contains a complete list of objectives by section, examples that illustrate the objective, and practice exercises that test your understanding of the objective.	Do the recommended exercises and you'll have mastered the key material. If you get something wrong, go back and work through the example listed and try again.	498–499
Review Exercises	These provide comprehensive review and practice of key skills, matched to the Learning Objectives for each section.	Practice makes perfect. These problems combine exercises from all sections, giving you a comprehensive review in one place.	499–501
Chapter Test	About 15–20 problems that can be taken as a Chapter Test. Be sure to take the Chapter Test under test conditions—no notes!	Be prepared. Take the sample practice test under test conditions. This will get you ready for your instructor's test. If you get a problem wrong, you can watch the Chapter Test Prep Video.	502
Cumulative Review	These problem sets appear at the end of each chapter, beginning with Chapter 2. They combine problems from previous chapters, providing an ongoing cumulative review. When you use them in conjunction with the Retain Your Knowledge problems, you will be ready for the final exam.	These problem sets are really important. Completing them will ensure that you are not forgetting anything as you go. This will go a long way toward keeping you primed for the final exam.	502–503
Chapter Projects	The Chapter Projects apply to what you've learned in the chapter. Additional projects are available on the Instructor's Resource Center (IRC).	The Chapter Projects give you an opportunity to apply what you've learned in the chapter to the opening topic. If your instructor allows, these make excellent opportunities to work in a group, which is often the best way of learning math.	503–504
Internet-Based Projects	In selected chapters, a Web-based project is given.	These projects give you an opportunity to collaborate and use mathematics to deal with issues of current interest by using the Internet to research and collect data.	503

Achieve Your Potential

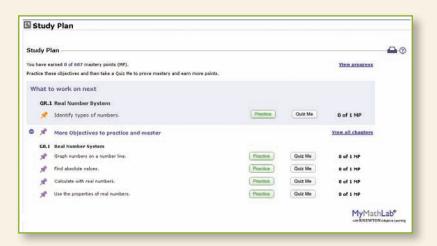
The author, Michael Sullivan, has developed specific content in MyMathLab® to ensure you have many resources to help you achieve success in mathematics - and beyond! The MyMathLab features described here will help you:

- Review math skills and concepts you may have forgotten
- Retain new concepts as you move through your math course
- **Develop** skills that will help with your transition to college



The Study Plan will help you study more efficiently and effectively.

Your performance and activity are assessed continually in real time, providing a personalized experience based on your individual needs.





Skills for Success

The Skills for Success Modules support your continued success in college. These modules provide tutorials and guidance on a variety of topics, including transitioning to college, online learning, time management, and more.

Additional content is provided to help with the development of professional skills such as resume writing and interview preparation.

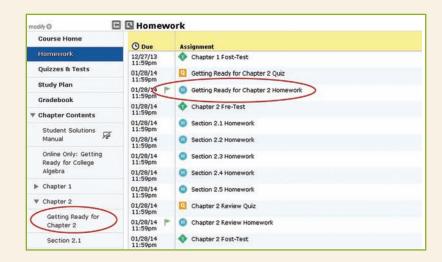


Getting Ready

Are you frustrated when you know you learned a math concept in the past, but you can't quite remember the skill when it's time to use it?

Don't worry!

The author has included Getting Ready material so you can brush up on forgotten material efficiently by taking a



quick skill review quiz to pinpoint the areas where you need help.

Then, a personalized homework assignment provides additional practice on those forgotten concepts, right when you need it.



Retain Your Knowledge

As you work through your math course, these MyMathLab® exercises support ongoing review to help you maintain essential skills.

The ability to recall important math concepts as you continually acquire new mathematical skills will help you be successful in this math course and in your future math courses.

Algebra & Trigonometry

Tenth Edition

Michael Sullivan

Chicago State University



Editor in Chief: Anne Kelly
Acquisitions Editor: Dawn Murrin
Assistant Editor: Joseph Colella
Program Toom Lood Marianna Stangaria

Program Team Lead: Marianne Stepanian Program Manager: Chere Bemelmans Project Team Lead: Peter Silvia Project Manager: Peggy McMahon

Associate Media Producer: Marielle Guiney
Senior Project Manager, MyMathLab: Kristina Evans
QA Manager, Assessment Content: Marty Wright
Senior Marketing Manager: Michelle Cook

Marketing Manager: Peggy Sue Lucas

Marketing Assistant: Justine Goulart

Senior Author Support/Technology Specialist: Joe Vetere

Procurement Manager: Vincent Scelta Procurement Specialist: Carol Melville

Text Design: *Tamara Newnam* Production Coordination,

Composition, Illustrations: Cenveo® Publisher Services

Associate Director of Design,

USHE EMSS/HSC/EDU: Andrea Nix

Project Manager, Rights and Permissions: Diahanne Lucas Dowridge

Art Director: Heather Scott

Cover Design and Cover Illustration: Tamara Newnam

Acknowledgments of third-party content appear on page C1, which constitutes an extension of this copyright page.

Unless otherwise indicated herein, any third-party trademarks that may appear in this work are the property of their respective owners, and any references to third-party trademarks, logos or other trade dress are for demonstrative or descriptive purposes only. Such references are not intended to imply any sponsorship, endorsement, authorization, or promotion of Pearson's products by the owners of such marks, or any relationship between the owner and Pearson Education, Inc. or its affiliates, authors, licensees or distributors.

 $\label{eq:microsoft} \begin{microsoft} \begin{$

MICROSOFT AND /OR ITS RESPECTIVE SUPPLIERS MAKE NO REPRESENTATIONS ABOUT THE SUITABILITY OF THE INFORMATION CONTAINED IN THE DOCUMENTS AND RELATED GRAPHICS PUBLISHED AS PART OF THE SERVICES FOR ANY PURPOSE. ALL SUCH DOCUMENTS AND RELATED GRAPHICS ARE PROVIDED "AS IS" WITHOUT WARRANTY OF ANY KIND. MICROSOFT AND /OR ITS RESPECTIVE SUPPLIERS HEREBY DISCLAIM ALL WARRANTIES AND CONDITIONS WITH REGARD TO THIS INFORMATION, INCLUDING ALL WARRANTIES AND CONDITIONS OF MERCHANTABILITY, WHETHER EXPRESS, IMPLIED OR STATUTORY, FITNESS FOR A PARTICULAR PURPOSE, TITLE AND NON-INFRINGEMENT. IN NO EVENT SHALL MICROSOFT AND /OR ITS RESPECTIVE SUPPLIERS BE LIABLE FOR ANY SPECIAL, INDIRECT OR CONSEQUENTIAL DAMAGES OR ANY DAMAGES WHATSOEVER RESULTING FROM LOSS OF USE, DATA OR PROFITS, WHETHER IN AN ACTION OF CONTRACT, NEGLIGENCE OR OTHER TORTIOUS ACTION, ARISING OUT OF OR IN CONNECTION WITH THE USE OR PERFORMANCE OF INFORMATION AVAILABLE FROM THE SERVICES. THE DOCUMENTS AND RELATED GRAPHICS CONTAINED HEREIN COULD INCLUDE TECHNICAL INACCURACIES OR TYPOGRAPHICAL ERRORS. CHANGES ARE PERIODICALLY ADDED TO THE INFORMATION HEREIN. MICROSOFT AND/OR ITS RESPECTIVE SUPPLIERS MAY MAKE IMPROVEMENTS AND /OR CHANGES IN THE PRODUCT (S) AND /OR THE PROGRAM (S) DESCRIBED HEREIN AT ANY TIME. PARTIAL SCREEN SHOTS MAY BE VIEWED IN FULL WITHIN THE SOFTWARE VERSION SPECIFIED.

The student edition of this text has been cataloged as follows: Library of Congress Cataloging-in-Publication Data

Sullivan, Michael, 1942-

Algebra & trigonometry / Michael Sullivan, Chicago State University. -- Tenth edition. pages cm.

ISBN 978-0-321-99859-0

1. Algebra--Textbooks. 2. Algebra--Study and teaching (Higher) 3. Trigonometry--Textbooks.

4. Trigonometry--Study and teaching (Higher) I. Title. II. Title: Algebra and trigonometry. QA154.3.S73 2016

512' .13--dc23

2014021731

Copyright © 2016 by Pearson Education, Inc. or its affiliates. All Rights Reserved. Printed in the United States of America. This publication is protected by copyright, and permission should be obtained from the publisher prior to any prohibited reproduction, storage in a retrieval system, or transmission in any form or by any means, electronic, mechanical, photocopying, recording, or otherwise. For information regarding permissions, request forms, and the appropriate contacts within the Pearson Education Global Rights & Permissions department, please visit www.pearsoned.com/permissions/.

PEARSON, ALWAYS LEARNING, and MYMATHLAB are exclusive trademarks in the U.S. and/or other countries owned by Pearson Education, Inc. or its affiliates.

12345678910-CRK-17161514



ISBN-10: **0-321-99859-6** ISBN-13: **978-0-321-99859-0**

Contents

Thre	ee Distinct Series	xviii
The	Contemporary Series	xix
Pref	ace to the Instructor	хх
Resc	ources for Success	xxiv
Арр	lications Index	xxvi
Pov	view	1
R.1	Real Numbers Work with Sets • Classify Numbers • Evaluate Numerical Expressions • Work with Properties of Real Numbers	2
.2	Algebra Essentials Graph Inequalities • Find Distance on the Real Number Line • Evaluate Algebraic Expressions • Determine the Domain of a Variable • Use the Laws of Exponents • Evaluate Square Roots • Use a Calculator to Evaluate Exponents • Use Scientific Notation	17
2.3	Geometry Essentials Use the Pythagorean Theorem and Its Converse • Know Geometry Formulas • Understand Congruent Triangles and Similar Triangles	30
R.4	Polynomials Recognize Monomials • Recognize Polynomials • Add and Subtract Polynomials • Multiply Polynomials • Know Formulas for Special Products • Divide Polynomials Using Long Division • Work with Polynomials in Two Variables	39
.5	Factoring Polynomials Factor the Difference of Two Squares and the Sum and Difference of Two Cubes • Factor Perfect Squares • Factor a Second-Degree Polynomial: $x^2 + Bx + C$ • Factor by Grouping • Factor a Second-Degree Polynomial: $Ax^2 + Bx + C$, $A \ne 1$ • Complete the Square	49
2.6	Synthetic Division Divide Polynomials Using Synthetic Division	58
R.7	Rational Expressions Reduce a Rational Expression to Lowest Terms • Multiply and Divide Rational Expressions • Add and Subtract Rational Expressions • Use the Least Common Multiple Method • Simplify Complex Rational Expressions	62
R.8	 nth Roots; Rational Exponents Work with nth Roots • Simplify Radicals • Rationalize Denominators • Simplify Expressions with Rational Exponents 	73
Equ	uations and Inequalities	81
1.1	Linear Equations Solve a Linear Equation • Solve Equations That Lead to Linear Equations • Solve Problems That Can Be Modeled by Linear Equations	82
1.2	Quadratic Equations Solve a Quadratic Equation by Factoring • Solve a Quadratic Equation by Completing the Square • Solve a Quadratic Equation Using the Quadratic Formula • Solve Problems That Can Be Modeled by Quadratic Equations	92

	1.3	Complex Numbers; Quadratic Equations in the Complex Number System Add, Subtract, Multiply, and Divide Complex Numbers • Solve Quadratic Equations in the Complex Number System	104
	1.4	Radical Equations; Equations Quadratic in Form; Factorable Equations Solve Radical Equations • Solve Equations Quadratic in Form • Solve Equations by Factoring	113
	1.5	Solving Inequalities Use Interval Notation • Use Properties of Inequalities • Solve Inequalities • Solve Combined Inequalities	119
	1.6	Equations and Inequalities Involving Absolute Value Solve Equations Involving Absolute Value • Solve Inequalities Involving Absolute Value	130
	1.7	Problem Solving: Interest, Mixture, Uniform Motion, Constant Rate Job Applications Translate Verbal Descriptions into Mathematical Expressions • Solve Interest Problems • Solve Mixture Problems • Solve Uniform Motion Problems • Solve Constant Rate Job Problems	134
		Chapter Review	143
		Chapter Test Chapt	147
		Chapter Projects	147
2	Gra	phs	149
	2.1	The Distance and Midpoint Formulas Use the Distance Formula • Use the Midpoint Formula	150
	2.1	Use the Distance Formula • Use the Midpoint Formula	150
	2.2	Use the Distance Formula • Use the Midpoint Formula Graphs of Equations in Two Variables; Intercepts; Symmetry Graph Equations by Plotting Points • Find Intercepts from a Graph • Find Intercepts from an Equation • Test an Equation for Symmetry with Respect to the x-Axis, the y-Axis, and the Origin • Know How to Graph Key	
	2.2	Graphs of Equations in Two Variables; Intercepts; Symmetry Graph Equations by Plotting Points • Find Intercepts from a Graph • Find Intercepts from an Equation • Test an Equation for Symmetry with Respect to the x-Axis, the y-Axis, and the Origin • Know How to Graph Key Equations Lines Calculate and Interpret the Slope of a Line • Graph Lines Given a Point and the Slope • Find the Equation of a Vertical Line • Use the Point-Slope Form of a Line; Identify Horizontal Lines • Find the Equation of a Line Given Two Points • Write the Equation of a Line in Slope-Intercept Form • Identify the Slope and y-Intercept of a Line from Its Equation • Graph Lines Written in General Form Using Intercepts • Find Equations of Parallel	157
	2.2	Graphs of Equations in Two Variables; Intercepts; Symmetry Graph Equations by Plotting Points • Find Intercepts from a Graph • Find Intercepts from an Equation • Test an Equation for Symmetry with Respect to the x-Axis, the y-Axis, and the Origin • Know How to Graph Key Equations Lines Calculate and Interpret the Slope of a Line • Graph Lines Given a Point and the Slope • Find the Equation of a Vertical Line • Use the Point-Slope Form of a Line; Identify Horizontal Lines • Find the Equation of a Line Given Two Points • Write the Equation of a Line in Slope-Intercept Form • Identify the Slope and y-Intercept of a Line from Its Equations of Parallel Lines • Find Equations of Perpendicular Lines Circles Write the Standard Form of the Equation of a Circle • Graph a Circle	157
	2.2	Graphs of Equations in Two Variables; Intercepts; Symmetry Graph Equations by Plotting Points • Find Intercepts from a Graph • Find Intercepts from an Equation • Test an Equation for Symmetry with Respect to the x-Axis, the y-Axis, and the Origin • Know How to Graph Key Equations Lines Calculate and Interpret the Slope of a Line • Graph Lines Given a Point and the Slope • Find the Equation of a Vertical Line • Use the Point-Slope Form of a Line; Identify Horizontal Lines • Find the Equation of a Line Given Two Points • Write the Equation of a Line in Slope-Intercept Form • Identify the Slope and y-Intercept of a Line from Its Equation • Graph Lines Written in General Form Using Intercepts • Find Equations of Parallel Lines • Find Equations of Perpendicular Lines Circles Write the Standard Form of the Equation of a Circle • Graph a Circle • Work with the General Form of the Equation of a Circle Variation Construct a Model Using Direct Variation • Construct a Model Using Inverse Variation • Construct a Model Using Joint Variation or Combined	167
	2.2	Graphs of Equations in Two Variables; Intercepts; Symmetry Graph Equations by Plotting Points • Find Intercepts from a Graph • Find Intercepts from an Equation • Test an Equation for Symmetry with Respect to the x-Axis, the y-Axis, and the Origin • Know How to Graph Key Equations Lines Calculate and Interpret the Slope of a Line • Graph Lines Given a Point and the Slope • Find the Equation of a Vertical Line • Use the Point-Slope Form of a Line; Identify Horizontal Lines • Find the Equation of a Line Given Two Points • Write the Equation of a Line in Slope-Intercept Form • Identify the Slope and y-Intercept of a Line from Its Equation • Graph Lines Written in General Form Using Intercepts • Find Equations of Parallel Lines • Find Equations of Perpendicular Lines Circles Write the Standard Form of the Equation of a Circle • Graph a Circle • Work with the General Form of the Equation • Construct a Model Using Inverse Variation Construct a Model Using Direct Variation • Construct a Model Using Inverse Variation • Construct a Model Using Joint Variation or Combined Variation	157 167 182
	2.2	Graphs of Equations in Two Variables; Intercepts; Symmetry Graph Equations by Plotting Points • Find Intercepts from a Graph • Find Intercepts from an Equation • Test an Equation for Symmetry with Respect to the x-Axis, the y-Axis, and the Origin • Know How to Graph Key Equations Lines Calculate and Interpret the Slope of a Line • Graph Lines Given a Point and the Slope • Find the Equation of a Vertical Line • Use the Point-Slope Form of a Line; Identify Horizontal Lines • Find the Equation of a Line Given Two Points • Write the Equation of a Line in Slope-Intercept Form • Identify the Slope and y-Intercept of a Line from Its Equation • Graph Lines Written in General Form Using Intercepts • Find Equations of Parallel Lines • Find Equations of Perpendicular Lines Circles Write the Standard Form of the Equation of a Circle • Graph a Circle • Work with the General Form of the Equation of a Circle Variation Construct a Model Using Direct Variation • Construct a Model Using Inverse Variation • Construct a Model Using Joint Variation or Combined Variation Chapter Review	157 167 182 188

Fur	nctions and Their Graphs	198
3.1	Functions Determine Whether a Relation Represents a Function • Find the Value of a Function • Find the Difference Quotient of a Function • Find the Domain of a Function Defined by an Equation • Form the Sum, Difference, Product, and Quotient of Two Functions	199
3.2	The Graph of a Function Identify the Graph of a Function • Obtain Information from or about the Graph of a Function	214
3.3	Properties of Functions Determine Even and Odd Functions from a Graph • Identify Even and Odd Functions from an Equation • Use a Graph to Determine Where a Function Is Increasing, Decreasing, or Constant • Use a Graph to Locate Local Maxima and Local Minima • Use a Graph to Locate the Absolute Maximum and the Absolute Minimum • Use a Graphing Utility to Approximate Local Maxima and Local Minima and to Determine Where a Function Is Increasing or Decreasing • Find the Average Rate of Change of a Function	223
3.4	Library of Functions; Piecewise-defined Functions Graph the Functions Listed in the Library of Functions • Graph Piecewise-defined Functions	237
3.5	Graphing Techniques: Transformations Graph Functions Using Vertical and Horizontal Shifts • Graph Functions Using Compressions and Stretches • Graph Functions Using Reflections about the x-Axis and the y-Axis	247
3.6	Mathematical Models: Building Functions Build and Analyze Functions	260
	Chapter Review	266
	Chapter Test Chapter Test	270
	Cumulative Review	271
	Chapter Projects	271
Lin	ear and Quadratic Functions	273
4.1	Properties of Linear Functions and Linear Models Graph Linear Functions • Use Average Rate of Change to Identify Linear Functions • Determine Whether a Linear Function Is Increasing, Decreasing, or Constant • Build Linear Models from Verbal Descriptions	274
4.2	Building Linear Models from Data Draw and Interpret Scatter Diagrams • Distinguish between Linear and Nonlinear Relations • Use a Graphing Utility to Find the Line of Best Fit	284
1.3	Quadratic Functions and Their Properties Graph a Quadratic Function Using Transformations • Identify the Vertex and Axis of Symmetry of a Quadratic Function • Graph a Quadratic Function Using Its Vertex, Axis, and Intercepts • Find a Quadratic Function Given Its Vertex and One Other Point • Find the Maximum or Minimum Value of a Quadratic Function	290
4.4	Build Quadratic Models from Verbal Descriptions and from Data Build Quadratic Models from Verbal Descriptions • Build Quadratic Models from Data	

	4.5	Inequalities Involving Quadratic Functions Solve Inequalities Involving a Quadratic Function	312
		Chapter Review	315
		Chapter Test Chapter Test	318
		Cumulative Review	319
		Chapter Projects	320
5	Pol	ynomial and Rational Functions	321
	5.1	Polynomial Functions and Models Identify Polynomial Functions and Their Degree • Graph Polynomial Functions Using Transformations • Identify the Real Zeros of a Polynomial Function and Their Multiplicity • Analyze the Graph of a Polynomial Function • Build Cubic Models from Data	322
	5.2	Properties of Rational Functions Find the Domain of a Rational Function • Find the Vertical Asymptotes of a Rational Function • Find the Horizontal or Oblique Asymptote of a Rational Function	343
	5.3	The Graph of a Rational Function Analyze the Graph of a Rational Function • Solve Applied Problems Involving Rational Functions	353
	5.4	Polynomial and Rational Inequalities Solve Polynomial Inequalities • Solve Rational Inequalities	368
	5.5	The Real Zeros of a Polynomial Function Use the Remainder and Factor Theorems • Use Descartes' Rule of Signs to Determine the Number of Positive and the Number of Negative Real Zeros of a Polynomial Function • Use the Rational Zeros Theorem to List the Potential Rational Zeros of a Polynomial Function • Find the Real Zeros of a Polynomial Function • Solve Polynomial Equations • Use the Theorem for Bounds on Zeros • Use the Intermediate Value Theorem	375
	5.6	Complex Zeros; Fundamental Theorem of Algebra Use the Conjugate Pairs Theorem • Find a Polynomial Function with Specified Zeros • Find the Complex Zeros of a Polynomial Function	390
		Chapter Review	396
		Chapter Test Chapter Test	399
		Cumulative Review	399
		Chapter Projects	400
6	Exp	oonential and Logarithmic Functions	402
	6.1	Composite Functions Form a Composite Function • Find the Domain of a Composite Function	403
	6.2	One-to-One Functions; Inverse Functions Determine Whether a Function Is One-to-One • Determine the Inverse of a Function Defined by a Map or a Set of Ordered Pairs • Obtain the Graph of the Inverse Function from the Graph of the Function • Find the Inverse of a Function Defined by an Equation	411
	6.3	Exponential Functions Evaluate Exponential Functions • Graph Exponential Functions • Define the Number e • Solve Exponential Equations	423

6.4	Logarithmic Functions Change Exponential Statements to Logarithmic Statements and Logarithmic Statements to Exponential Statements • Evaluate Logarithmic Expressions • Determine the Domain of a Logarithmic Function • Graph Logarithmic Functions • Solve Logarithmic Equations	440
6.5	Properties of Logarithms Work with the Properties of Logarithms • Write a Logarithmic Expression as a Sum or Difference of Logarithms • Write a Logarithmic Expression as a Single Logarithm • Evaluate Logarithms Whose Base Is Neither 10 Nor e	452
6.6	Logarithmic and Exponential Equations Solve Logarithmic Equations • Solve Exponential Equations • Solve Logarithmic and Exponential Equations Using a Graphing Utility	461
6.7	Financial Models Determine the Future Value of a Lump Sum of Money • Calculate Effective Rates of Return • Determine the Present Value of a Lump Sum of Money • Determine the Rate of Interest or the Time Required to Double a Lump Sum of Money	468
6.8	Exponential Growth and Decay Models; Newton's Law; Logistic Growth and Decay Models Find Equations of Populations That Obey the Law of Uninhibited Growth • Find Equations of Populations That Obey the Law of Decay • Use Newton's Law of Cooling • Use Logistic Models	478
6.9	Building Exponential, Logarithmic, and Logistic Models from Data Build an Exponential Model from Data • Build a Logarithmic Model from Data • Build a Logistic Model from Data	489
	Chapter Review	497
	Chapter Test	502
	Cumulative Review	502
	Chapter Projects	503
Trig	gonometric Functions :	505
7.1	Angles and Their Measure Convert between Decimal and Degree, Minute, Second Measures for Angles • Find the Length of an Arc of a Circle • Convert from Degrees to Radians and from Radians to Degrees • Find the Area of a Sector of a Circle • Find the Linear Speed of an Object Traveling in Circular Motion	506
7.2	Right Triangle Trigonometry Find the Values of Trigonometric Functions of Acute Angles • Use Fundamental Identities • Find the Values of the Remaining Trigonometric Functions, Given the Value of One of Them • Use the Complementary Angle Theorem	519
7.3	Computing the Values of Trigonometric Functions of Acute Angles Find the Exact Values of the Trigonometric Functions of $\frac{\pi}{4} = 45^{\circ} \bullet \text{ Find}$	531
	the Exact Values of the Trigonometric Functions of $\frac{\pi}{6} = 30^{\circ}$ and $\frac{\pi}{3} = 60^{\circ}$	
	• Use a Calculator to Approximate the Values of the Trigonometric Functions of Acute Angles • Model and Solve Applied Problems Involving Right Triangles	

	Trigonometric Functions of Any Angle Find the Exact Values of the Trigonometric Functions for Any Angle • Use Coterminal Angles to Find the Exact Value of a Trigonometric Function • Determine the Signs of the Trigonometric Functions of an Angle in a Given Quadrant • Find the Reference Angle of an Angle • Use a Reference Angle to Find the Exact Value of a Trigonometric Function • Find the Exact Values of the Trigonometric Functions of an Angle, Given Information about the Functions	543
7.5	Unit Circle Approach; Properties of the Trigonometric Functions Find the Exact Values of the Trigonometric Functions Using the Unit Circle • Know the Domain and Range of the Trigonometric Functions • Use Periodic Properties to Find the Exact Values of the Trigonometric Functions • Use Even–Odd Properties to Find the Exact Values of the Trigonometric Functions	553
7.6	Graphs of the Sine and Cosine Functions Graph Functions of the Form $y = A \sin(\omega x)$ Using Transformations • Graph Functions of the Form $y = A \cos(\omega x)$ Using Transformations • Determine the Amplitude and Period of Sinusoidal Functions • Graph Sinusoidal Functions Using Key Points • Find an Equation for a Sinusoidal Graph	564
7.7	Graphs of the Tangent, Cotangent, Cosecant, and Secant Functions Graph Functions of the Form $y = A \tan(\omega x) + B$ and $y = A \cot(\omega x) + B$ • Graph Functions of the Form $y = A \csc(\omega x) + B$ and $y = A \sec(\omega x) + B$	579
7.8	Phase Shift; Sinusoidal Curve Fitting Graph Sinusoidal Functions of the Form $y = A \sin(\omega x - \phi) + B$ • Build Sinusoidal Models from Data	587
	Chapter Review	597
	Chapter Test Chapter Test	603
	Cumulative Review	603
	Chapter Projects	604
Ana		604
Ana 8.1		
	The Inverse Sine, Cosine, and Tangent Functions Find the Exact Value of an Inverse Sine Function • Find an Approximate Value of an Inverse Sine Function • Use Properties of Inverse Functions to Find Exact Values of Certain Composite Functions • Find the Inverse Function of a Trigonometric Function • Solve Equations Involving Inverse Trigonometric Functions	606
8.1	The Inverse Sine, Cosine, and Tangent Functions Find the Exact Value of an Inverse Sine Function • Find an Approximate Value of an Inverse Sine Function • Use Properties of Inverse Functions to Find Exact Values of Certain Composite Functions • Find the Inverse Function of a Trigonometric Function • Solve Equations Involving Inverse Trigonometric Functions The Inverse Trigonometric Functions (Continued) Find the Exact Value of Expressions Involving the Inverse Sine, Cosine, and Tangent Functions • Define the Inverse Secant, Cosecant, and Cotangent Functions • Use a Calculator to Evaluate sec ⁻¹ x, csc ⁻¹ x, and cot ⁻¹ x • Write	606

	0.5	Use Sum and Difference Formulas to Find Exact Values • Use Sum and Difference Formulas to Establish Identities • Use Sum and Difference Formulas Involving Inverse Trigonometric Functions • Solve Trigonometric Equations Linear in Sine and Cosine	043
	8.6	Double-angle and Half-angle Formulas Use Double-angle Formulas to Find Exact Values • Use Double-angle Formulas to Establish Identities • Use Half-angle Formulas to Find Exact Values	655
	8.7	Product-to-Sum and Sum-to-Product Formulas Express Products as Sums • Express Sums as Products	665
		Chapter Review	669
		Chapter Test	672
		Cumulative Review	673
		Chapter Projects	674
9	App	olications of Trigonometric Functions	675
	9.1	Applications Involving Right Triangles Solve Right Triangles • Solve Applied Problems	676
	9.2	The Law of Sines Solve SAA or ASA Triangles • Solve SSA Triangles • Solve Applied Problems	682
	9.3	The Law of Cosines Solve SAS Triangles • Solve SSS Triangles • Solve Applied Problems	692
	9.4	Area of a Triangle Find the Area of SAS Triangles • Find the Area of SSS Triangles	699
	9.5	Simple Harmonic Motion; Damped Motion; Combining Waves Build a Model for an Object in Simple Harmonic Motion • Analyze Simple Harmonic Motion • Analyze an Object in Damped Motion • Graph the Sum of Two Functions	705
		Chapter Review	714
		Chapter Test	716
		Cumulative Review	717
		Chapter Projects	718
0	Pol	ar Coordinates; Vectors	719
	10.1	Polar Coordinates Plot Points Using Polar Coordinates • Convert from Polar Coordinates to Rectangular Coordinates • Convert from Rectangular Coordinates to Polar Coordinates • Transform Equations between Polar and Rectangular Forms	720
	10.2	Polar Equations and Graphs Identify and Graph Polar Equations by Converting to Rectangular Equations • Test Polar Equations for Symmetry • Graph Polar Equations by Plotting Points	729
	10.3	The Complex Plane; De Moivre's Theorem Plot Points in the Complex Plane • Convert a Complex Number between Rectangular Form and Polar Form • Find Products and Quotients of Complex Numbers in Polar Form • Use De Moivre's Theorem • Find Complex Roots	744

	10.4	Graph Vectors • Find a Position Vector • Add and Subtract Vectors Algebraically • Find a Scalar Multiple and the Magnitude of a Vector • Find a Unit Vector • Find a Vector from Its Direction and Magnitude • Model with Vectors	752
	10.5	The Dot Product Find the Dot Product of Two Vectors • Find the Angle between Two Vectors • Determine Whether Two Vectors Are Parallel • Determine Whether Two Vectors Are Orthogonal • Decompose a Vector into Two Orthogonal Vectors • Compute Work	766
		Chapter Review	773
		<u>Chapter Test</u>	776
		Cumulative Review	776
		Chapter Projects	777
11	Ana	alytic Geometry	778
	11.1	Conics Know the Names of the Conics	779
	11.2	The Parabola Analyze Parabolas with Vertex at the Origin \bullet Analyze Parabolas with Vertex at (h, k) \bullet Solve Applied Problems Involving Parabolas	780
	11.3	The Ellipse Analyze Ellipses with Center at the Origin \bullet Analyze Ellipses with Center at (h, k) \bullet Solve Applied Problems Involving Ellipses	789
	11.4	The Hyperbola Analyze Hyperbolas with Center at the Origin \bullet Find the Asymptotes of a Hyperbola \bullet Analyze Hyperbolas with Center at (h, k) \bullet Solve Applied Problems Involving Hyperbolas	799
	11.5	Rotation of Axes; General Form of a Conic Identify a Conic • Use a Rotation of Axes to Transform Equations • Analyze an Equation Using a Rotation of Axes • Identify Conics without a Rotation of Axes	812
	11.6	Polar Equations of Conics Analyze and Graph Polar Equations of Conics • Convert the Polar Equation of a Conic to a Rectangular Equation	820
	11.7	Plane Curves and Parametric Equations Graph Parametric Equations • Find a Rectangular Equation for a Curve Defined Parametrically • Use Time as a Parameter in Parametric Equations • Find Parametric Equations for Curves Defined by Rectangular Equations	826
		Chapter Review	838
		Chapter Test Chapter Test	841
		Cumulative Review	841
		Chapter Projects	842
12	Sys	tems of Equations and Inequalities	843
	12.1	Systems of Linear Equations: Substitution and Elimination	844

Solve Systems of Equations by Substitution • Solve Systems of Equations by Elimination • Identify Inconsistent Systems of Equations Containing

		Two Variables • Express the Solution of a System of Dependent Equations Containing Two Variables • Solve Systems of Three Equations Containing Three Variables • Identify Inconsistent Systems of Equations Containing Three Variables • Express the Solution of a System of Dependent Equations Containing Three Variables	
	12.2	Systems of Linear Equations: Matrices Write the Augmented Matrix of a System of Linear Equations • Write the System of Equations from the Augmented Matrix • Perform Row Operations on a Matrix • Solve a System of Linear Equations Using Matrices	859
	12.3	Systems of Linear Equations: Determinants Evaluate 2 by 2 Determinants • Use Cramer's Rule to Solve a System of Two Equations Containing Two Variables • Evaluate 3 by 3 Determinants • Use Cramer's Rule to Solve a System of Three Equations Containing Three Variables • Know Properties of Determinants	874
	12.4	Matrix Algebra Find the Sum and Difference of Two Matrices • Find Scalar Multiples of a Matrix • Find the Product of Two Matrices • Find the Inverse of a Matrix Solve a System of Linear Equations Using an Inverse Matrix	884
	12.5	Partial Fraction Decomposition	901
		Decompose $\frac{P}{Q}$, Where Q Has Only Nonrepeated Linear Factors	
		Decompose $\frac{P}{Q}$, Where Q Has Only Nonrepeated Linear Factors • Decompose $\frac{P}{Q}$, Where Q Has Repeated Linear Factors • Decompose $\frac{P}{Q}$, Where Q Has a Nonrepeated Irreducible Quadratic Factor • Decompose $\frac{P}{Q}$	
		Where Q Has a Nonrepeated Irreducible Quadratic Factor • Decompose $\frac{Q}{Q}$, Where Q Has a Repeated Irreducible Quadratic Factor	
	12.6	Systems of Nonlinear Equations Solve a System of Nonlinear Equations Using Substitution • Solve a System of Nonlinear Equations Using Elimination	909
	12.7	Systems of Inequalities Graph an Inequality • Graph a System of Inequalities	918
	12.8	Linear Programming Set Up a Linear Programming Problem • Solve a Linear Programming Problem	925
		Chapter Review	932
		Chapter Test	936
		Cumulative Review	937
		Chapter Projects	937
13	Sec	quences; Induction; the Binomial Theorem	939
	13.1	Sequences Write the First Several Terms of a Sequence • Write the Terms of a Sequence Defined by a Recursive Formula • Use Summation Notation • Find the Sum of a Sequence	940
	13.2	Arithmetic Sequences Determine Whether a Sequence Is Arithmetic • Find a Formula for an Arithmetic Sequence • Find the Sum of an Arithmetic Sequence	950
	13.3	Geometric Sequences; Geometric Series Determine Whether a Sequence Is Geometric • Find a Formula for a Geometric Sequence • Find the Sum of a Geometric Sequence • Determine Whether a Geometric Series Converges or Diverges • Solve Annuity Problems	956

	Prove Statements Using Mathematical Induction	907
	13.5 The Binomial Theorem	971
	Evaluate $\binom{n}{j}$ • Use the Binomial Theorem	
	Chapter Review	977
		979
	Cumulative Review	980
	Chapter Projects	981
14	Counting and Probability	982
	14.1 Counting Find All the Subsets of a Set • Count the Number of Elements in a Set • Solve Counting Problems Using the Multiplication Principle	983
	14.2 Permutations and Combinations Solve Counting Problems Using Permutations Involving <i>n</i> Distinct Objects • Solve Counting Problems Using Combinations • Solve Counting Problems Using Permutations Involving <i>n</i> Nondistinct Objects	988
	14.3 Probability Construct Probability Models • Compute Probabilities of Equally Likely Outcomes • Find Probabilities of the Union of Two Events • Use the Complement Rule to Find Probabilities	997
	Chapter Review	1007
	Chapter Test Chapter Test	1009
	Cumulative Review	1010
	Chapter Projects	1010
Appendix	Graphing Utilities	A1
	A.1 The Viewing Rectangle	A1
	A.2 Using a Graphing Utility to Graph Equations	А3
	A.3 Using a Graphing Utility to Locate Intercepts and Check for Symmetry	A5
	A.4 Using a Graphing Utility to Solve Equations	A6
	A.5 Square Screens	A8
	A.6 Using a Graphing Utility to Graph Inequalities	Α9
	A.7 Using a Graphing Utility to Solve Systems of Linear Equations	A9
	A.8 Using a Graphing Utility to Graph a Polar Equation	A11
	A.9 Using a Graphing Utility to Graph Parametric Equations	A11
	Answers	AN1
	Credits	C 1
	Index	l1

For the family

Katy (Murphy) and Pat Shannon, Patrick, Ryan

Mike and Yola Michael, Kevin, Marissa

Dan and Sheila Maeve, Sean, Nolan

Colleen (O'Hara) and Bill Kaleigh, Billy, Timmy

Three Distinct Series

Students have different goals, learning styles, and levels of preparation. Instructors have different teaching philosophies, styles, and techniques. Rather than write one series to fit all, the Sullivans have written three distinct series. All share the same goal—to develop a high level of mathematical understanding and an appreciation for the way mathematics can describe the world around us. The manner of reaching that goal, however, differs from series to series.

Contemporary Series, Tenth Edition

The Contemporary Series is the most traditional in approach yet modern in its treatment of precalculus mathematics. Graphing utility coverage is optional and can be included or excluded at the discretion of the instructor: *College Algebra, Algebra & Trigonometry, Trigonometry: A Unit Circle Approach, Precalculus.*

Enhanced with Graphing Utilities Series, Sixth Edition

This series provides a thorough integration of graphing utilities into topics, allowing students to explore mathematical concepts and encounter ideas usually studied in later courses. Using technology, the approach to solving certain problems differs from the Contemporary Series, while the emphasis on understanding concepts and building strong skills does not: College Algebra, Algebra & Trigonometry, Precalculus.

Concepts through Functions Series, Third Edition

This series differs from the others, utilizing a functions approach that serves as the organizing principle tying concepts together. Functions are introduced early in various formats. This approach supports the Rule of Four, which states that functions are represented symbolically, numerically, graphically, and verbally. Each chapter introduces a new type of function and then develops all concepts pertaining to that particular function. The solutions of equations and inequalities, instead of being developed as stand-alone topics, are developed in the context of the underlying functions. Graphing utility coverage is optional and can be included or excluded at the discretion of the instructor: *College Algebra; Precalculus, with a Unit Circle Approach to Trigonometry; Precalculus, with a Right Triangle Approach to Trigonometry.*

The Contemporary Series

College Algebra, Tenth Edition

This text provides a contemporary approach to college algebra, with three chapters of review material preceding the chapters on functions. Graphing calculator usage is provided, but is optional. After completing this book, a student will be adequately prepared for trigonometry, finite mathematics, and business calculus.

Algebra & Trigonometry, Tenth Edition

This text contains all the material in *College Algebra*, but also develops the trigonometric functions using a right triangle approach and showing how it relates to the unit circle approach. Graphing techniques are emphasized, including a thorough discussion of polar coordinates, parametric equations, and conics using polar coordinates. Graphing calculator usage is provided, but is optional. After completing this book, a student will be adequately prepared for finite mathematics, business calculus, and engineering calculus.

Precalculus, Tenth Edition

This text contains one review chapter before covering the traditional precalculus topic of functions and their graphs, polynomial and rational functions, and exponential and logarithmic functions. The trigonometric functions are introduced using a unit circle approach and showing how it relates to the right triangle approach. Graphing techniques are emphasized, including a thorough discussion of polar coordinates, parametric equations, and conics using polar coordinates. Graphing calculator usage is provided, but is optional. The final chapter provides an introduction to calculus, with a discussion of the limit, the derivative, and the integral of a function. After completing this book, a student will be adequately prepared for finite mathematics, business calculus, and engineering calculus.

Trigonometry: a Unit Circle Approach, Tenth Edition

This text, designed for stand-alone courses in trigonometry, develops the trigonometric functions using a unit circle approach and showing how it relates to the right triangle approach. Graphing techniques are emphasized, including a thorough discussion of polar coordinates, parametric equations, and conics using polar coordinates. Graphing calculator usage is provided, but is optional. After completing this book, a student will be adequately prepared for finite mathematics, business calculus, and engineering calculus.

Preface to the Instructor

s a professor of mathematics at an urban public university for 35 years, I understand the varied needs of algebra and trigonometry students. Students range from being underprepared, with little mathematical background and a fear of mathematics, to being highly prepared and motivated. For some, this is their final course in mathematics. For others, it is preparation for future mathematics courses. I have written this text with both groups in mind.

A tremendous benefit of authoring a successful series is the broad-based feedback I receive from teachers and students who have used previous editions. I am sincerely grateful for their support. Virtually every change to this edition is the result of their thoughtful comments and suggestions. I hope that I have been able to take their ideas and, building upon a successful foundation of the ninth edition, make this series an even better learning and teaching tool for students and teachers.

Features in the Tenth Edition

A descriptive list of the many special features of *Algebra & Trigonometry* can be found on the endpapers in the front of this text.

This list places the features in their proper context, as building blocks of an overall learning system that has been carefully crafted over the years to help students get the most out of the time they put into studying. Please take the time to review this and to discuss it with your students at the beginning of your course. My experience has been that when students utilize these features, they are more successful in the course.

New to the Tenth Edition

- Retain Your Knowledge This new category of problems in the exercise set are based on the article "To Retain New Learning, Do the Math" published in the *Edurati Review*. In this article, Kevin Washburn suggests that "the more students are required to recall new content or skills, the better their memory will be." It is frustrating when students cannot recall skills learned earlier in the course. To alleviate this recall problem, we have created "Retain Your Knowledge" problems. These are problems considered to be "final exam material" that students can use to maintain their skills. All the answers to these problems appear in the back of the text, and all are programmed in MyMathLab.
- Guided Lecture Notes Ideal for online, emporium/ redesign courses, inverted classrooms, or traditional lecture classrooms. These lecture notes help students take thorough, organized, and understandable notes as they watch the Author in Action videos. They ask students to complete definitions, procedures, and examples based on the content of the videos and text. In addition, experience suggests that students learn by doing and understanding the why/how of the concept or

property. Therefore, many sections will have an exploration activity to motivate student learning. These explorations introduce the topic and/or connect it to either a real-world application or a previous section. For example, when the vertical-line test is discussed in Section 3.2, after the theorem statement, the notes ask the students to explain why the vertical-line test works by using the definition of a function. This challenge helps students process the information at a higher level of understanding.

- **Illustrations** Many of the figures now have captions to help connect the illustrations to the explanations in the body of the text.
- TI Screen Shots In this edition we have replaced all the screen shots from the ninth edition with screen shots using TI-84Plus C. These updated screen shots help students visualize concepts clearly and help make stronger connections between equations, data, and graphs in full color.
- Chapter Projects, which apply the concepts of each chapter to a real-world situation, have been enhanced to give students an up-to-the-minute experience. Many projects are new and Internet-based, requiring the student to research information online in order to solve problems.
- Exercise Sets All the exercises in the text have been reviewed and analyzed for this edition, some have been removed, and new ones have been added. All time-sensitive problems have been updated to the most recent information available. The problem sets remain classified according to purpose.

The 'Are You Prepared?' problems have been improved to better serve their purpose as a just-in-time review of concepts that the student will need to apply in the upcoming section.

The *Concepts and Vocabulary* problems have been expanded and now include multiple-choice exercises. Together with the fill-in-the-blank and True/False problems, these exercises have been written to serve as reading quizzes.

Skill Building problems develop the student's computational skills with a large selection of exercises that are directly related to the objectives of the section. **Mixed Practice** problems offer a comprehensive assessment of skills that relate to more than one objective. Often these require skills learned earlier in the course.

Applications and Extensions problems have been updated. Further, many new application-type exercises have been added, especially ones involving information and data drawn from sources the student will recognize, to improve relevance and timeliness.

The *Explaining Concepts: Discussion and Writing* exercises have been improved and expanded to provide more opportunity for classroom discussion and group projects.

New to this edition, *Retain Your Knowledge* exercises consist of a collection of four problems in each exercise set that are based on material learned earlier in the course. They serve to keep information that has already been learned "fresh" in the mind of the student. Answers to all these problems appear in the Student Edition.

The *Review Exercises* in the Chapter Review have been streamlined, but they remain tied to the clearly expressed objectives of the chapter. Answers to all these problems appear in the Student Edition.

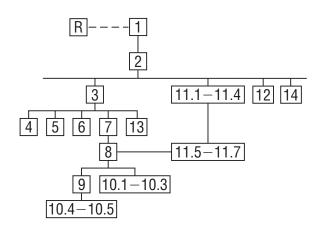
• Annotated Instructor's Edition As a guide, the author's suggestions for homework assignments are indicated by a blue underscore below the problem number. These problems are assignable in the MyMathLab as part of a "Ready-to-Go" course.

Content Changes in the Tenth Edition

- **Section 3.1** The objective Find the Difference Quotient of a Function has been added.
- **Section 5.1** The subsection Behavior of the Graph of a Polynomial Function Near a Zero has been removed.
- Section 5.3 A subsection has been added that discusses the role of multiplicity of the zeros of the denominator of a rational function as it relates to the graph near a vertical asymptote.
- Section 5.5 The objective Use Descartes' Rule of Signs has been included.
- **Section 5.5** The theorem Bounds on the Zeros of a Polynomial Function is now based on the traditional method of using synthetic division.

Using the Tenth Edition Effectively with Your Syllabus

To meet the varied needs of diverse syllabi, this text contains more content than is likely to be covered in an *Algebra & Trigonometry* course. As the chart illustrates, this text has been organized with flexibility of use in mind. Within a given chapter, certain sections are optional (see the details that follow the figure below) and can be omitted without loss of continuity.



Chapter R Review

This chapter consists of review material. It may be used as the first part of the course or later as a just-in-time review when the content is required. Specific references to this chapter occur throughout the text to assist in the review process.

Chapter 1 Equations and Inequalities

Primarily a review of Intermediate Algebra topics, this material is a prerequisite for later topics. The coverage of complex numbers and quadratic equations with a negative discriminant is optional and may be postponed or skipped entirely without loss of continuity.

Chapter 2 Graphs

This chapter lays the foundation for functions. Section 2.5 is optional.

Chapter 3 Functions and Their Graphs

Perhaps the most important chapter. Section 3.6 is optional.

Chapter 4 Linear and Quadratic Functions

Topic selection depends on your syllabus. Sections 4.2 and 4.4 may be omitted without loss of continuity.

Chapter 5 Polynomial and Rational Functions

Topic selection depends on your syllabus.

Chapter 6 Exponential and Logarithmic Functions

Sections 6.1–6.6 follow in sequence. Sections 6.7, 6.8, and 6.9 are optional.

Chapter 7 Trigonometric Functions

Section 7.8 may be omitted in a brief course.

Chapter 8 Analytic Trigonometry

Sections 8.2, 8.6, and 8.8 may be omitted in a brief course.

Chapter 9 Applications of Trigonometric Functions

Sections 9.4 and 9.5 may be omitted in a brief course.

Chapter 10 Polar Coordinates; Vectors

Sections 10.1–10.3 and Sections 10.4–10.5 are independent and may be covered separately.

Chapter 11 Analytic Geometry

Sections 11.1–11.4 follow in sequence. Sections 11.5, 11.6, and 11.7 are independent of each other, but each requires Sections 11.1–11.4.

Chapter 12 Systems of Equations and Inequalities

Sections 12.2–12.7 may be covered in any order, but each requires Section 12.1. Section 12.8 requires Section 12.7.

Chapter 13 Sequences; Induction; The Binomial Theorem

There are three independent parts: Sections 13.1–13.3; Section 13.4; and Section 13.5.

Chapter 14 Counting and Probability

The sections follow in sequence.

Acknowledgments

Textbooks are written by authors, but evolve from an idea to final form through the efforts of many people. It was Don Dellen who first suggested this text and series to me. Don is remembered for his extensive contributions to publishing and mathematics.

Thanks are due to the following people for their assistance and encouragement to the preparation of this edition:

 From Pearson Education: Anne Kelly for her substantial contributions, ideas, and enthusiasm; Dawn Murrin, for her unmatched talent at getting the details right; Joseph Colella for always getting the reviews and pages to me on time; Peggy McMahon for directing the always difficult production process; Rose Kernan for handling liaison between the compositor and author; Peggy Lucas for her genuine interest in marketing this text; Chris Hoag for her continued support and genuine interest; Greg Tobin for his leadership and commitment to excellence; and the Pearson Math and Science Sales team, for their continued confidence and personal support of our texts.

 Accuracy checkers: C. Brad Davis, who read the entire manuscript and accuracy checked answers. His attention to detail is amazing; Timothy Britt, for creating the Solutions Manuals and accuracy checking answers.

Finally, I offer my grateful thanks to the dedicated users and reviewers of my texts, whose collective insights form the backbone of each textbook revision.

James Africh, College of DuPage Steve Agronsky, Cal Poly State University Gererdo Aladro, Florida International University

Grant Alexander, Joliet Junior College Dave Anderson, South Suburban College Richard Andrews, Florida A&M University Joby Milo Anthony, University of Central Florida

James E. Arnold, University of Wisconsin-Milwaukee

Adel Arshaghi, Center for Educational Merit Carolyn Autray, University of West Georgia Agnes Azzolino, Middlesex County College Wilson P. Banks, Illinois State University Sudeshna Basu, Howard University Dale R. Bedgood, East Texas State University Beth Beno, South Suburban College Carolyn Bernath, Tallahassee Community College

Rebecca Berthiaume, Edison State College William H. Beyer, University of Akron Annette Blackwelder, Florida State University Richelle Blair, Lakeland Community College Kevin Bodden, Lewis and Clark College Jeffrey Boerner, University of Wisconsin-Stout Barry Booten, Florida Atlantic University Larry Bouldin, Roane State Community College

Bob Bradshaw, Ohlone College
Trudy Bratten, Grossmont College
Tim Bremer, Broome Community College
Tim Britt, Jackson State Community College
Michael Brook, University of Delaware
Joanne Brunner, Joliet Junior College
Warren Burch, Brevard Community College
Warren Butler, Lincoln Public Schools
Melanie Butler, West Virginia University
Jim Butterbach, Joliet Junior College
William J. Cable, University of

Wisconsin-Stevens Point Lois Calamia, Brookdale Community College Jim Campbell, Lincoln Public Schools Roger Carlsen, Moraine Valley Community College

Elena Catoiu, Joliet Junior College Mathews Chakkanakuzhi, Palomar College Tim Chappell, Penn Valley Community College John Collado, South Suburban College Alicia Collins, Mesa Community College Nelson Collins, Joliet Junior College Rebecca Connell, Troy University Jim Cooper, Joliet Junior College Denise Corbett, East Carolina University Carlos C. Corona, San Antonio College Theodore C. Coskey, South Seattle Community College Rebecca Connell, Troy University Donna Costello, Plano Senior High School Paul Crittenden, University of Nebraska at

John Davenport, East Texas State University Faye Dang, Joliet Junior College Antonio David, Del Mar College Stephanie Deacon, Liberty University Duane E. Deal, Ball State University Jerry DeGroot, Purdue North Central Timothy Deis, University of Wisconsin-Platteville

Joanna DelMonaco, Middlesex Community College

Vivian Dennis, Eastfield College Deborah Dillon, R. L. Turner High School Guesna Dohrman, Tallahassee Community

Cheryl Doolittle, Iowa State University Karen R. Dougan, University of Florida Jerrett Dumouchel, Florida Community

College at Jacksonville
Louise Dyson, Clark College
Paul D. East, Lexington Community College
Don Edmondson, University of Texas-Austin
Erica Egizio, Joliet Junior College
Jason Eltrevoog, Joliet Junior College
Christopher Ennis, University of Minnesota
Kathy Eppler, Salt Lake Community College
Ralph Esparza, Jr., Richland College
Garret J. Etgen, University of Houston
Scott Fallstrom, Shoreline Community College
Pete Falzone, Pensacola Junior College
Arash Farahmand, Skyline College
W.A. Ferguson, University of Illinois-Urbana/
Champaign

Iris B. Fetta, Clemson University
Mason Flake, student at Edison Community
College

Timothy W. Flood, Pittsburg State University Robert Frank, Westmoreland County Community College Merle Friel, Humboldt State University Richard A. Fritz, Moraine Valley Community College Dewey Furness, Ricks College

Mary Jule Gabiou, North Idaho College Randy Gallaher, Lewis and Clark College Tina Garn, University of Arizona Dawit Getachew, Chicago State University Wayne Gibson, Rancho Santiago College Loran W. Gierhart, University of Texas at San Antonio and Palo Alto College Robert Gill, University of Minnesota Duluth Nina Girard, University of Pittsburgh at Johnstown

Sudhir Kumar Goel, Valdosta State University Adrienne Goldstein, Miami Dade College, Kendall Campus

Joan Goliday, Sante Fe Community College Lourdes Gonzalez, Miami Dade College, Kendall Campus

Frederic Gooding, Goucher College Donald Goral, Northern Virginia Community College

Sue Graupner, Lincoln Public Schools Mary Beth Grayson, Liberty University Jennifer L. Grimsley, University of Charleston Ken Gurganus, University of North Carolina James E. Hall, University of Wisconsin-Madison Judy Hall, West Virginia University Edward R. Hancock, DeVry Institute of Technology

Julia Hassett, DeVry Institute, Dupage Christopher Hay-Jahans, University of South Dakota

Michah Heibel, Lincoln Public Schools LaRae Helliwell, San Jose City College Celeste Hernandez, Richland College Gloria P. Hernandez, Louisiana State University at Eunice

Brother Herron, Brother Rice High School Robert Hoburg, Western Connecticut State University

Lynda Hollingsworth, Northwest Missouri State University

Deltrye Holt, Augusta State University Charla Holzbog, Denison High School Lee Hruby, Naperville North High School Miles Hubbard, St. Cloud State University Kim Hughes, California State College-San Bernardino

Stanislav, Jabuka, University of Nevada, Reno Ron Jamison, Brigham Young University Richard A. Jensen, Manatee Community College

Glenn Johnson, Middlesex Community College Sandra G. Johnson, St. Cloud State University Tuesday Johnson, New Mexico State University

Susitha Karunaratne, Purdue University North Central

Moana H. Karsteter, Tallahassee Community College

Donna Katula, Joliet Junior College

Arthur Kaufman, College of Staten Island Thomas Kearns, North Kentucky University Jack Keating, Massasoit Community College Shelia Kellenbarger, Lincoln Public Schools Rachael Kenney, North Carolina State University

John B. Klassen, North Idaho College Debra Kopcso, Louisiana State University Lynne Kowski, Raritan Valley Community College

Yelena Kravchuk, University of Alabama at Birmingham

Ray S. Kuan, Skyline College Keith Kuchar, Manatee Community College Tor Kwembe, Chicago State University Linda J. Kyle, Tarrant Country Jr. College H.E. Lacey, Texas A & M University Harriet Lamm, Coastal Bend College James Lapp, Fort Lewis College Matt Larson, Lincoln Public Schools Christopher Lattin, Oakton Community College Julia Ledet, Lousiana State University Adele LeGere, Oakton Community College Kevin Leith, University of Houston JoAnn Lewin, Edison College Jeff Lewis, Johnson County Community College Janice C. Lyon, Tallahassee Community College Jean McArthur, Joliet Junior College Virginia McCarthy, Iowa State University Karla McCavit, Albion College Michael McClendon, University of Central

Tom McCollow, DeVry Institute of Technology Marilyn McCollum, North Carolina State University

Jill McGowan, Howard University Will McGowant, Howard University Angela McNulty, Joliet Junior College Laurence Maher, North Texas State University Jay A. Malmstrom, Oklahoma City Community College

Rebecca Mann, Apollo High School Lynn Marecek, Santa Ana College Sherry Martina, Naperville North High School Alec Matheson, Lamar University Nancy Matthews, University of Oklahoma James Maxwell, Oklahoma State

University-Stillwater Marsha May, Midwestern State University James McLaughlin, West Chester University Judy Meckley, Joliet Junior College David Meel, Bowling Green State University Carolyn Meitler, Concordia University Samia Metwali, Erie Community College Rich Meyers, Joliet Junior College Eldon Miller, University of Mississippi James Miller, West Virginia University Michael Miller, Iowa State University Kathleen Miranda, SUNY at Old Westbury Chris Mirbaha, The Community College of Baltimore County

Val Mohanakumar, Hillsborough Community College

Thomas Monaghan, Naperville North High School

Miguel Montanez, Miami Dade College, Wolfson Campus

Maria Montoya, Our Lady of the Lake University

Susan Moosai, Florida Atlantic University

Craig Morse, Naperville North High School Samad Mortabit, Metropolitan State University Pat Mower, Washburn University Tammy Muhs, University of Central Florida A. Muhundan, Manatee Community College Jane Murphy, Middlesex Community College Richard Nadel, Florida International University Gabriel Nagy, Kansas State University Bill Naegele, South Suburban College Karla Neal, Lousiana State University Lawrence E. Newman, Holyoke Community College

Dwight Newsome, Pasco-Hernando Community College

Denise Nunley, Maricopa Community Colleges James Nymann, University of Texas-El Paso Mark Omodt, Anoka-Ramsey Community

Seth F. Oppenheimer, Mississippi State University

Leticia Oropesa, University of Miami Linda Padilla, Joliet Junior College Sanja Pantic, University of Illinois at Chicago E. James Peake, Iowa State University Kelly Pearson, Murray State University Dashamir Petrela, Florida Atlantic University Philip Pina, Florida Atlantic University Charlotte Pisors, Baylor University Michael Prophet, University of Northern Iowa Laura Pyzdrowski, West Virginia University Carrie Quesnell, Weber State University Neal C. Raber, University of Akron Thomas Radin, San Joaquin Delta College Aibeng Serene Radulovic, Florida Atlantic University

Ken A. Rager, Metropolitan State College Kenneth D. Reeves, San Antonio College Elsi Reinhardt, Truckee Meadows Community

Jose Remesar, Miami Dade College, Wolfson Campus

Jane Ringwald, Iowa State University Douglas F. Robertson, University of Minnesota, MPLS

Stephen Rodi, Austin Community College William Rogge, Lincoln Northeast High School

Howard L. Rolf, Baylor University Mike Rosenthal, Florida International University

Phoebe Rouse, Lousiana State University Edward Rozema, University of Tennessee at Chattanooga

Dennis C. Runde, Manatee Community College Alan Saleski, Loyola University of Chicago Susan Sandmeyer, Jamestown Community College

Brenda Santistevan, Salt Lake Community College

Linda Schmidt, Greenville Technical College Ingrid Scott, Montgomery College A.K. Shamma, University of West Florida Zachery Sharon, University of Texas at San Antonio

Martin Sherry, Lower Columbia College Carmen Shershin, Florida International University

Tatrana Shubin, San Jose State University Anita Sikes, Delgado Community College Timothy Sipka, Alma College

Charlotte Smedberg, University of Tampa Lori Smellegar, Manatee Community College Gayle Smith, Loyola Blakefield Cindy Soderstrom, Salt Lake Community College

Leslie Soltis, Mercyhurst College John Spellman, Southwest Texas State University

Karen Spike, University of North Carolina Rajalakshmi Sriram, Okaloosa-Walton Community College

Katrina Staley, North Carolina Agricultural and Technical State University Becky Stamper, Western Kentucky

University Judy Staver, Florida Community College-South

Robin Steinberg, Pima Community College Neil Stephens, Hinsdale South High School Sonya Stephens, Florida A&M Univeristy Patrick Stevens, Joliet Junior College John Sumner, University of Tampa Matthew TenHuisen, University of North

Carolina, Wilmington Christopher Terry, Augusta State University Diane Tesar, South Suburban College Tommy Thompson, Brookhaven College

Martha K. Tietze, Shawnee Mission Northwest High School

Richard J. Tondra, Iowa State University Florentina Tone, University of West Florida Suzanne Topp, Salt Lake Community College Marilyn Toscano, University of Wisconsin, Superior

Marvel Townsend, University of Florida Jim Trudnowski, Carroll College Robert Tuskey, Joliet Junior College Mihaela Vajiac, Chapman University-Orange Julia Varbalow, Thomas Nelson Community College-Leesville

Richard G. Vinson, University of South Alabama

Jorge Viola-Prioli, Florida Atlantic University Mary Voxman, University of Idaho Jennifer Walsh, Daytona Beach Community

Donna Wandke, Naperville North High School Timothy L. Warkentin, Cloud County Community College

Melissa J. Watts, Virginia State University Hayat Weiss, Middlesex Community College Kathryn Wetzel, Amarillo College Darlene Whitkenack, Northern Illinois

University

Suzanne Williams, Central Piedmont Community College

Larissa Williamson, University of Florida Christine Wilson, West Virginia University Brad Wind, Florida International University Anna Wiodarczyk, Florida International University

Mary Wolyniak, Broome Community College

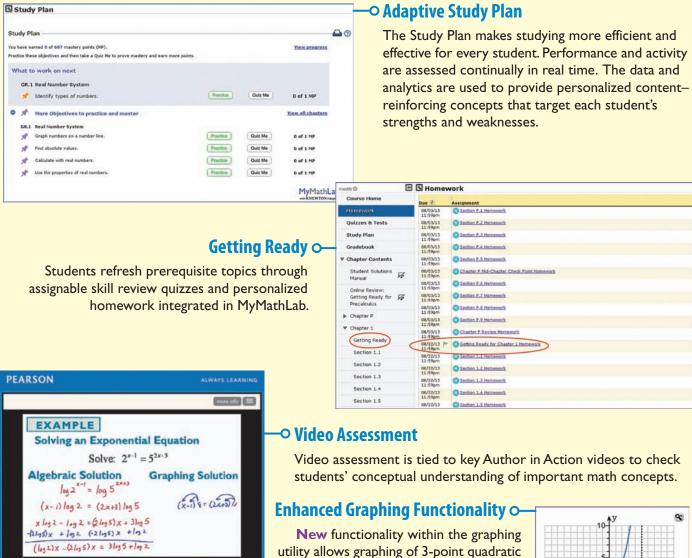
Canton Woods, Auburn University Tamara S. Worner, Wayne State College Terri Wright, New Hampshire Community Technical College, Manchester Aletheia Zambesi, University of West Florida George Zazi, Chicago State University Steve Zuro, Joliet Junior College

Michael Sullivan

Resources for Success

MyMathLab® Online Course (access code required)

MyMathLab delivers **proven results** in helping individual students succeed. It provides **engaging experiences** that personalize, stimulate, and measure learning for each student. And it comes from an **experienced partner** with educational expertise and an eye on the future. MyMathLab helps prepare students and gets them thinking more conceptually and visually through the following features:



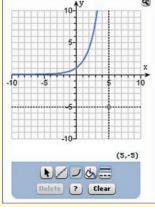
functions, 4-point cubic graphs, and

transformations in exercises.

Skills for Success Modules are integrated within the MyMathLab course to help students succeed in collegiate courses and prepare for future professions.

cc 🛂

Retain Your Knowledge These new exercises support ongoing review at the course level and help students maintain essential skills.



Instructor Resources

Additional resources can be downloaded from **www.pearsonhighered.com** or hardcopy resources can be ordered from your sales representative.

Ready to Go MyMathLab® Course

Now it is even easier to get started with MyMathLab. The Ready to Go MyMathLab course option includes author-chosen preassigned homework, integrated review, and more.

TestGen®

TestGen® (www.pearsoned.com/testgen) enables instructors to build, edit, print, and administer tests using a computerized bank of questions developed to cover all the objectives of the text.

PowerPoint® Lecture Slides

Fully editable slides correlated with the text.

Annotated Instructor's Edition

Shorter answers are on the page beside the exercises. Longer answers are in the back of the text.

Instructor Solutions Manual

Includes fully worked solutions to all exercises in the text.

Mini Lecture Notes

Includes additional examples and helpful teaching tips, by section.

Online Chapter Projects

Additional projects that give students an opportunity to apply what they learned in the chapter.

Student Resources

Additional resources to enhance student success:

Lecture Video

Author in Action videos are actual classroom lectures with fully worked out examples presented by Michael Sullivan, III. All video is assignable within MyMathlab.

Chapter Test Prep Videos

Students can watch instructors work through step-by-step solutions to all chapter test exercises from the text. These are available in MyMathlab and on YouTube.

Student Solutions Manual

Provides detailed worked-out solutions to oddnumbered exercises.

Guided Lecture Notes

These lecture notes assist students in taking thorough, organized, and understandable notes while watching Author in Action videos. Students actively participate in learning the how/why of important concepts through explorations and activities. The Guided Lecture Notes are available as PDF's and customizable Word files in MyMathLab. They can also be packaged with the text and the MyMathLab access code.

Algebra Review

Four chapters of Intermediate Algebra review. Perfect for a slower-paced course or for individual review.



Applications Index

Acoustics

amplifying sound, 500 loudness of sound, 451 loudspeaker, 712 tuning fork, 712, 713 whispering galleries, 795–796

Aerodynamics

modeling aircraft motion, 777

Aeronautics

Challenger disaster, 488

Agriculture

farm management, 931 farm workers in U.S., 487 field enclosure, 916 grazing area for cow, 704 milk production, 494 minimizing cost, 931 removing stump, 765 watering a field, 102

Air travel

bearing of aircraft, 680 distance between two planes, 262 flight time and ticket price, 289 frequent flyer miles, 689 holding pattern, 633 parking at O'Hare International Airport, 245 revising a flight plan, 697 speed and direction of aircraft, 759, 763

Archaeology

age of ancient tools, 480–481 age of fossil, 486 age of tree, 486 date of prehistoric man's death, 500

Architecture

brick staircase, 955, 979
Burj Khalifa building, 31
Flatiron Building, 703
floor design, 953–954, 979
football stadium seating, 955
mosaic design, 955, 979
Norman window, 37, 309
One World Trade Center, 541
parabolic arch, 309
racetrack design, 798
special window, 309, 317
stadium construction, 955
window design, 309
window dimensions, 102

Area. See also Geometry

of Bermuda Triangle, 703 under a curve, 619 of isosceles triangle, 664 of portion of rectangle outside of circle, 518 of sector of circle, 513, 516 of segment of circle, 715 of sidewalk, 531 for tethered dog to roam, 518 of windshield wiper sweep, 516

Art

fine decorative pieces, 541 framing a painting, 146

angle of elevation of Sun, 679

Astronomy

distance from Earth to its moon, 29 distances of planets from Sun, 949 International Space Station (ISS), 838 light-year, 29 planetary orbits Earth, 798 elliptical, 798 Jupiter, 798 Mars, 798 Mercury, 825

Aviation

Pluto, 798

modeling aircraft motion, 777 orbital launches, 856

alcohol and driving, 447, 452

Biology

bacterial growth, 479–480, 493
E-coli, 235, 275
blood types, 987–988
bone length, 317–318
cricket chirp rate and temperature, 311
healing of wounds, 437, 451
maternal age versus Down syndrome, 290
muscle force, 764
yeast biomass as function of time, 492

Business

advertising, 318 automobile production, 409, 872 blending coffee, 141 candy bar size, 103 checkout lines, 1006 clothing store, 1008 commissions, 317 cookie orders, 935 copying machines, 146

of can, 364, 367 of commodity, 410 of manufacturing, 29, 141, 374, 924-925 marginal, 301, 317 minimizing, 317, 931, 936 of printing, 337 of production, 234, 409, 899, 936 of transporting goods, 246 cost equation, 180, 192 cost function, 282 average, 217 demand for candy, 192 demand equation, 317, 400 depreciation, 402 discount pricing, 91, 92, 410 drive-thru rate at Burger King, 433 at Citibank, 437, 451 at McDonald's, 438 equipment depreciation, 965 ethanol production, 493 expense computation, 142 farm workers in U.S., 487 Jiffy Lube's car arrival rate, 437, managing a meat market, 931 milk production, 494 mixing candy, 141 mixing nuts, 141 orange juice production, 872 precision ball bearings, 29 presale orders, 856 price markup, 91 of new car, 129 product design, 932 production scheduling, 931 product promotion, 181 profit, 899-900 maximizing, 929-930, 931-932 profit function, 213 rate of return on, 475 restaurant management, 856 revenue, 141, 301, 314-315 airline, 932 of clothing store, 889 daily, 301 from digital music, 259 from football seating, 966 maximizing, 301, 308 monthly, 301 theater, 857 revenue equation, 192 RV rental, 318-319 salary, 410, 955 gross, 212

increases in, 965, 979

sales commission on, 128-129 of movie theater ticket, 844, 848-849, 856 net, 156 salvage value, 500 straight-line depreciation, 278-279, 282 supply and demand, 279-280, 282 tax, 374 theater attendance, 92 toy truck manufacturing, 924–925 transporting goods, 925 truck rentals, 180, 282-283 unemployment, 1009 wages of car salesperson, 180 hourly, 89, 91



Calculus absolute maximum/minimum, 228 area under a curve, 234, 260, 619 asymptotes, 346–347 average rate of change in, 230 bending wire into geometric shapes, 264 carrying a ladder around a corner, 633-634 cylinder inscribed in a cone, 264 cylinder inscribed in a sphere, 264 difference quotient, 205-206, 212, 439, 460,654 express as single quotient in, 77 expressions with rational exponents in, 77 factoring in, 54, 58, 80 filling conical tank, 265 functions approximated by polynomial functions, 342 increasing/decreasing functions, 225-226 inequalities involving absolute value, 134 infinite geometric series, 960 infinite limits, 332 Intermediate Value Theorem, 384, 385 limit notation, 580, 582, 960 limits at infinity, 332 local maxima/minima, 227 longest ladder carried around corner, 586, maximizing projectile range, 633, 659, 664 maximizing rain gutter construction, 663-664 open box construction, 265 partial fraction decomposition, 902 quadratic equations, 99-100, 102 radians, 509 reducing expression to lowest terms, 72 secant line, 231

Simpson's rule, 309

the number e, 431–432

tangent line, 703

Snell's Law of Refraction, 634-635

trigonometric functions, 657-658, 665

Carpentry. See also Construction pitch, 182

Chemistry, 91

alpha particles, 811 decomposition reactions, 487 drug concentration, 366 gas laws, 193 mixing acids, 146 pH, 450 purity of gold, 142 radioactive decay, 486, 493-494, 500,932 radioactivity from Chernobyl, 487 reactions, 309 salt solutions, 142, 146 sugar molecules, 142 volume of gas, 128

Combinatorics

airport codes, 989 binary codes, 1008 birthday permutations, 991, 995, 996, 1002-1003, 1007, 1008-1009 blouses and skirts combinations, 987 book arrangements, 995 box stacking, 995 code formation, 995 combination locks, 996 committee formation, 993, 995-996, 1008 Senate committees, 996 flag arrangement, 994, 1008 gender composition of children in family, 1000 letter codes, 989 license plate possibilities, 995, 1008, 1009 lining up people, 990, 995 number formation, 987, 995, 996, 1009 objects selection, 996 seating arrangements, 1008 shirts and ties combinations, 987 telephone numbers, 1008

Communications

two-symbol codewords, 986

word formation, 993–994, 996, 1009

cell phone towers, 495 installing cable TV, 265 international call plan, 283 phone charges, 282 satellite dish, 785-786, 787 spreading of rumors, 437, 451 surveillance satellites, 681 tablet service, 245 Touch-Tone phones, 668, 713 wireless data plan, 198, 234-235, 271-272

Computers and computing

comparing tablets, 103 graphics, 765, 900-901 households owning computers, 487 Internet searches, 112 iPod storage capacity, 283

laser printers, 142 three-click rule, 900 website design, 900 website map, 900 Word users, 487

Construction

of border around a garden, 103 of border around a pool, 103 of box, 99-100, 102, 916 closed, 269 open, 265 of brick staircase, 979 of can, 398 of coffee can, 143 of cylindrical tube, 916 of enclosures around garden, 142 around pond, 142 maximizing area of, 304, 308, 317 of fencing, 304, 308, 317, 916 minimum cost for, 366 of flashlight, 787 of headlight, 787 of highway, 540, 690, 715 installing cable TV, 265 painting a room, 586 patio dimensions, 103 pitch of roof, 680 of rain gutter, 309, 534-535, 663-664 of ramp, 689 access ramp, 181 of rectangular field enclosure, 308 of stadium, 309, 955 of steel drum, 367 of swimming pool, 37, 38 of swing set, 698 of tent, 702 TV dish, 787 vent pipe installation, 798

Cryptography

matrices in, 900

Decorating

Christmas tree, 32

Demographics

birth rate age of mother and, 311 of unmarried women, 301 diversity index, 450 divorced population, 306-307 marital status, 988 mosquito colony growth, 486 population. See Population rabbit colony growth, 948

Design

of awning, 691 of box with minimum surface area, 367 of fine decorative pieces, 541

of Little League Field, 518-519 of water sprinkler, 516

Direction

of aircraft, 759, 763 compass heading, 764 for crossing a river, 763 of fireworks display, 810 of lightning strikes, 810 of motorboat, 763 of swimmer, 775

Distance Bermuda Triangle, 38 bicycle riding, 222 from Chicago to Honolulu, 619 circumference of Earth, 518 between cities, 511-512, 517 between Earth and Mercury, 691 between Earth and Venus, 691 from Earth to a star, 680 of explosion, 811 height of aircraft, 689, 691 of bouncing ball, 965, 979 of bridge, 689 of building, 680 of cloud, 536-537 of CN Tower, 540 of Eiffel Tower, 540 of embankment, 680 of Ferris Wheel rider, 633 of Great Pyramid of Cheops, 38, 691 of helicopter, 715 of hot-air balloon, 540 of Lincoln's caricature on Mt. Rushmore, 540 of mountain, 686, 689 of Mt. Everest, 29 of One World Trade Center, 541 of statue on a building, 537 of tower, 540, 541 of tree, 689 of Washington Monument, 540 of Willis Tower, 680 from home, 222

from Honolulu to Melbourne, Australia, 619 of hot-air balloon to airport, 716 from intersection, 156 from intersection, 264 length of guy wire, 540, 542, 697 of lake, 602 of ski lift, 689 limiting magnitude of telescope, 500 to the Moon, 690 nautical miles, 518 pendulum swings, 961, 965 to plateau, 540 across a pond, 540

range of airplane, 143

reach of ladder, 540 of rotating beacon, 586 between runners, 689 at sea, 690 of search and rescue, 146 to shore, 540, 602, 690 between skyscrapers, 680 sound to measure, 118-119 stopping, 213, 301, 422 of storm, 145 to tower, 691 traveled by wheel, 37 between two moving vehicles, 156 toward intersection, 264 between two objects, 540 between two planes, 262 visibility of Gibb's Hill Lighthouse beam, 38, 677-678, 681 visual, 38 walking, 222 width of gorge, 539 of Mississippi River, 680 of river, 536, 602

Economics

Consumer Price Index (CPI), 477 demand equations, 400 federal stimulus package of 2009, 476 inflation, 476 IS-LM model in, 857 marginal propensity to consume, 966 multiplier, 966 national debt, 235 participation rate, 213 per capita federal debt, 476 poverty rates, 341 poverty threshold, 157 relative income of child, 900 unemployment, 1009

Education

age distribution of community college, college costs, 476, 965-966 college tuition and fees, 899 computing grades, 129 degrees awarded, 985 doctorates, 1006 faculty composition, 1007 field trip, 374 fraternity purchase, 103 funding a college education, 500 GPA and work relationship, 103 grades, 91 learning curve, 438, 451 maximum level achieved, 937-938 median earnings and level of, 103 multiple-choice test, 995 probability of acceptance to college, 1009 spring break, 931 student loan, 270 interest on, 899

true/false test, 995 video games and grade-point average,

Electricity, 91

alternating current (ac), 602, 654 alternating current (ac) circuits, 577, 595 alternating current (ac) generators, 577-578 charging a capacitor, 713 cost of, 243 current in RC circuit, 438 current in RL circuit, 438, 451 impedance, 112 Kirchhoff's Rules, 857, 873 Ohm's law, 126 parallel circuits, 112 resistance in, 352 rates for, 129, 180 resistance, 70, 72, 193, 196, 352 voltage foreign, 29 household, 133 U.S., 29

Electronics. See also Computers and computing

Blu-ray drive, 516 DVD drive, 516 loudspeakers, 712 microphones, 166 sawtooth curve, 664, 713

Energy

nuclear power plant, 810-811 solar, 166, 771-772 solar heat, 788 thermostat control, 259

Engineering bridges clearance, 578 Golden Gate, 305-306 parabolic arch, 317, 788 semielliptical arch, 797, 798, 840 suspension, 309, 787-788 crushing load, 119 drive wheels of engine, 681 electrical, 529 Gateway Arch (St. Louis), 788 grade of mountain trail, 917 of road, 182 horsepower, 193 lean of Leaning Tower of Pisa, 690 maximum weight supportable by pine, moment of inertia, 668 piston engines, 539 product of inertia, 664 road system, 728 rods and pistons, 698

safe load for a beam, 193

searchlight, 642, 788, 840 whispering galleries, 797

Entertainment

Demon Roller Coaster customer rate, 438 movie theater, 618 theater revenues, 857

Environment

endangered species, 437 lake pollution control laws, 948 oil leakage, 409

Finance, 91. See also Investment(s)

balancing a checkbook, 29 bills in wallet, 1009 cable rates, 494 clothes shopping, 937 college costs, 476, 965-966 computer system purchase, 475 cost of car, 92, 180 of car rental, 246 of electricity, 243 of fast food, 856 of land, 715 minimizing, 317, 366 of natural gas, 245 of pizza, 92 of printing, 337 of trans-Atlantic travel, 212-213, 221 of triangular lot, 702 cost equation, 192 cost function, 282 cost minimization, 301 credit cards

balance on, 909 debt, 948 interest on, 475

payment, 246, 948 depreciation, 437

of car, 467, 503 discounts, 410

division of money, 88, 91 effective rate of interest, 472

electricity rates, 180

federal stimulus package of 2009, 476 financial planning, 136-137, 856, 869-870,

foreign exchange, 410 fraternity purchase, 103

funding a college education, 500 future value of money, 341-342

gross salary, 212

income versus crime rate, 496

inheritance, 146

life cycle hypothesis, 310

loans, 141 car, 948

interest on, 81, 136, 145, 147-148, 270, 899

repayment of, 475 student, 899

median earnings and level of education, 103 mortgages, 477

fees, 246

interest rates on, 476 payments, 189, 192, 196

second, 476

price appreciation of homes, 475

prices of fast food, 858

refunds, 856

revenue equation, 192

revenue maximization, 301, 302-304, 308

rich man's promise, 966 salary options, 966 sales commission, 128-129

saving

for a car, 475 for a home, 965

savings accounts interest, 475

selling price of a home, 197

sinking fund, 965–966

taxes, 282

e-filing returns, 235

federal income, 246, 410, 422

luxury, 282 truck rentals, 281

used-car purchase, 475

water bills, 129

Food and nutrition

animal, 932 calories, 92 candy, 288 color mix of candy, 1009 cooler contents, 1009 cooling time of pizza, 486 fast food, 856, 858 Girl Scout cookies, 1006 hospital diet, 857, 872

ice cream, 931 "light" foods, 129

number of possible meals, 985-986

raisins, 288-289

soda and hot dogs buying combinations, 283 warming time of beer stein, 487

Forestry

wood product classification, 485

Games

coin toss, 999 die rolling, 998–999, 1000, 1009 grains of wheat on a chess board, 966 lottery, 1009, 1010-1011

Gardens and gardening. See also Landscaping

border around, 103 enclosure for, 142

Geography

area of Bermuda Triangle, 703 area of lake, 703, 715 inclination of mountain trail, 677, 715

Geology

earthquakes, 452

Geometry

angle between two lines, 654 balloon volume, 409 box volume, 773 circle area of, 141, 703

center of, 188 circumference of, 28, 141

equation of, 883

inscribed in square, 263 length of chord of, 698

radius of, 188, 916 collinear points, 883 cone volume, 193, 410

cube

length of edge of, 389 surface area of, 29 volume of, 29

cylinder

inscribing in cone, 264 inscribing in sphere, 264 volume of, 193, 410

Descartes's method of equal roots,

916-917 equation of line, 883 ladder angle, 716 polygon area of, 883

diagonals of, 103 Pythagorean Theorem, 102 quadrilateral area, 717

rectangle

area of, 28, 212, 261-262, 269 dimensions of, 92, 102, 146, 916 inscribed in circle, 263

inscribed in ellipse, 798 inscribed in semicircle, 263, 664

perimeter of, 28 semicircle inscribed in, 264

semicircle area, 702, 703, 717

sphere

surface area of, 28 volume of, 28 sauare

area of, 37, 141 diagonals of, 156

perimeter of, 141

surface area of balloon, 409 of cube, 29 of sphere, 28 triangle

area of, 28, 702, 703, 717, 883 circumscribing, 692

equilateral, 28, 156 inscribed in circle, 264 isosceles, 212, 530, 717, 916

medians of, 155 Pascal's, 948 perimeter of, 28 triangle (continued) right, 539, 679 sides of, 717

Government

federal debt, 235 per capita, 476 federal income tax, 213, 246, 410, 422 e-filing returns, 235 federal stimulus package of 2009, 476 federal tax withholding, 129 first-class mail, 247

Health. See also Medicine

age versus total cholesterol, 495 blood pressure, 633 cigarette use among teens, 181 exercising, 129 expenditures on, 213 heartbeats during exercise, 276–277 ideal body weight, 422 life cycle hypothesis, 310 life expectancy, 128

Home improvement. See also Construction

painting a house, 858

Housing

apartment rental, 310 number of rooms in, 212 price appreciation of homes, 475

Investment(s), 88, 91, 141, 145

annuity, 962-963, 965 in bonds, 932 Treasuries, 872, 873, 922, 924, 926 zero-coupon, 473, 476 in CDs, 472, 932 compound interest on, 468–469, 470, 471-472, 475-476 diversified, 858 dividing, 247 doubling of, 473-474, 476 effective rate of interest, 472 finance charges, 475 in fixed-income securities, 476, 932 401K, 965, 979 growth rate for, 475–476 IRA, 476, 962–963, 965 mutual fund growth over time, 490 return on, 475, 931, 932 savings account, 471-472 in stock analyzing, 320 appreciation, 475 beta, 273, 320 NASDAO stocks, 995 NYSE stocks, 995 portfolios of, 988 price of, 966

time to reach goal, 475, 477

tripling of, 474, 476

Landscaping. See also Gardens and gardening

height of tree, 689 pond enclosure, 317 rectangular pond border, 317 removing stump, 765 tree planting, 872 watering lawn, 516

Law and law enforcement

income vs. crime rate, 496 motor vehicle thefts, 1006 violent crimes, 213

Leisure and recreation

amusement park ride, 516 cable TV, 265 rates, 494 community skating rink, 270 Ferris wheel, 187, 633, 691, 712 field trip, 374 video games and grade-point average,

Measurement

optical methods of, 642 of rainfall, 772

Mechanics, 91. See also Physics

Medicine. See also Health

age versus total cholesterol, 495 blood pressure, 633 cancer breast, 493 pancreatic, 437 drug concentration, 234, 366 drug medication, 437, 451 healing of wounds, 437, 451 spreading of disease, 501

Meteorology

weather balloon height and atmospheric pressure, 491

Miscellaneous

banquet seating, 931 bending wire, 916 biorhythms, 578 carrying a ladder around a corner, 529, 586, 633-634 citrus ladders, 955 coffee container, 504 cross-sectional area of beam, 213, 220 curve fitting, 857, 872, 935 diameter of copper wire, 29 drafting error, 156 land dimensions, 689 Mandelbrot sets, 751 motor, 29 pet ownership, 1006 reading books, 133

surface area of balloon, 409

volume of balloon, 409 wire enclosure area, 264

Mixtures. See also Chemistry

blending coffees, 137-138, 141, 147, 925, blending teas, 141 cement, 143 mixed nuts, 141, 856, 925, 935 mixing candy, 141 solutions, 856 water and antifreeze, 142

Motion, 713. See also Physics

catching a train, 840 on a circle, 516 of Ferris Wheel rider, 633 of golf ball, 220-221 minute hand of clock, 516, 602 objects approaching intersection, 836-837 of pendulum, 713 revolutions of circular disk, 37 simulating, 831 tortoise and the hare race, 916 uniform, 138-139, 141, 836-837

Motor vehicles

alcohol and driving, 447, 452 angular speed of race car, 602 approaching intersection, 836–837 automobile production, 409, 872 average car speed, 143 brake repair with tune-up, 1009 braking load, 772, 775 crankshafts, 690 depreciation, 402 depreciation of, 467, 503 with Global Positioning System (GPS), 501 loans for, 948 markup of new car, 129 runaway car, 315 speed and miles per gallon, 310-311 spin balancing tires, 517 stopping distance, 213, 301, 422 theft of, 1006 used-car purchase, 475 windshield wiper, 516

Music

revenues from, 259

Navigation

avoiding a tropical storm, 697 bearing, 678, 696 of aircraft, 680 of ship, 680, 715 charting a course, 764 commercial, 689 compass heading, 764 crossing a river, 763, 764 error in correcting, 694-695, 715 time lost due to, 689

rescue at sea, 686–687, 689–690 revising a flight plan, 697

Oceanography

tides, 596

Optics

angle of refraction, 634–635 bending light, 635 Brewster angle, 635 index of refraction, 634–635 intensity of light, 193 laser beam, 679 laser projection, 664 lensmaker's equation, 72 light obliterated through glass, 437 mirrors, 811 reflecting telescope, 788

Pediatrics

height vs. head circumference, 289, 422

Pharmacy

vitamin intake, 857, 873

Photography

camera distance, 541

Physics, 91 angle of elevation of Sun, 679 angle of inclination, 772 bouncing balls, 979 braking load, 772 damped motion, 708, 716 diameter of atom, 29 Doppler effect, 366 effect of elevation on weight, 221 falling objects, 192 force, 141, 763 of attraction between two bodies, 192 to hold a wagon on a hill, 769-770 muscle, 764 resultant, 763 of wind on a window, 191, 193 gravity, 352, 374 on Earth, 212, 422 on Jupiter, 212 harmonic motion, 707 heat loss, 190, 196 heat transfer, 633 horsepower, 193 inclination of mountain trail, 677 inclined ramp, 764 intensity of light, 146, 193 kinetic energy, 141, 193 maximum weight supportable by pine, 190 missile trajectory, 320 moment of inertia, 668

motion of object, 707

Newton's law, 192

Ohm's law, 126

pendulum motion, 119, 516, 713, 961 period, 259-260, 422 simple pendulum, 192 pressure, 141, 192 product of inertia, 664 projectile motion, 102-103, 304-305, 308-309, 539, 552, 633, 634, 659, 664, 668, 759, 829-830, 836, 837, 840 artillery, 315, 624 hit object, 836 thrown object, 836 safe load for a beam, 193 simple harmonic motion, 716 simulating motion, 831 sound to measure distance, 118-119 speed of sound, 133 static equilibrium, 760-761, 764, 765, 775 static friction, 764 stress of materials, 193 stretching a spring, 192 tension, 760-761, 764, 775, 776, 971 thrown object, 146, 759 ball, 310, 314 truck pulls, 765 uniform motion, 141, 146, 264, 836-837, velocity down inclined planes, 80 vertically propelled object, 314 vibrating string, 192 wavelength of visible light, 29 weight, 193, 196 of a boat, 763 of a car, 763 of a piano, 760 work, 141

Play

swinging, 717 wagon pulling, 763, 770

Population. See also Demographics

bacteria, 439, 486, 493 decline in, 486 E-coli growth, 235, 275 of endangered species, 487 of fruit fly, 484 as function of age, 212 growth in, 486 insect, 352, 486 of trout, 948 of United States, 467, 494, 981 of world, 467, 495, 500, 939

Probability

of birthday shared by people in a room, 487 checkout lines, 1006 classroom composition, 1006 exponential, 433, 437–438, 451 household annual income, 1006 Poisson, 438 "Price is Right" games, 1006 of winning a lottery, 1007

Psychometrics

IQ tests, 129

Pyrotechnics

fireworks display, 810

Rate. See also Speed

of car, 517 catching a bus, 836 catching a train, 836 current of stream, 857 of emptying fuel tanks, 146 oil tankers, 143 a pool, 143 a tub, 143 to keep up with the Sun, 518 revolutions per minute of bicycle wheels, 517 of pulleys, 519 speed average, 143 of current, 141 of cyclist, 143 of motorboat, 141 of moving walkways, 141-142 per gallon rate and, 310-311 of plane, 143 of sound, 133 of water use, 260

Real estate

commission, 128–129 cost of land, 715 cost of triangular lot, 702 housing prices, 398 mortgage loans, 477

Recreation

bungee jumping, 374

Demon Roller Coaster customer rate, 438
online gambling, 1006

Security

security cameras, 680

Seismology

calibrating instruments, 840

Sequences. See also Combinatorics

ceramic tile floor design, 953–954 Drury Lane Theater, 955 football stadium seating, 955 seats in amphitheater, 955

Speed

of aircraft, 763 angular, 517, 602 of current, 517, 935 as function of time, 222, 264 linear, 514 on Earth, 517 of Moon, 517

XXXII Applications Index

revolutions per minute of pulley, 517 of rotation of lighthouse beacons, 602 of swimmer, 775 of truck, 679 of wheel pulling cable cars, 517 wind, 856

Sports

baseball, 836, 837, 996, 1008 diamond, 156 dimensions of home plate, 702 field, 697, 698 Little League, 156, 518-519 on-base percentage, 284-285 stadium, 697 World Series, 996 basketball, 996 free throws, 220, 680-681 granny shots, 220 biathlon, 143 bungee jumping, 374 calculating pool shots, 541 distance between runners, 689 exacta betting, 1009 football, 142, 798 defensive squad, 996 field design, 103 seating revenue, 966 golf, 220-221, 496, 829-830, 836 distance to the green, 696 sand bunkers, 624 hammer throw, 603 Olympic heroes, 143 races, 142, 146, 913-914, 916 relay runners, 1008 swimming, 717, 775 tennis, 142

Statistics. See Probability Surveys

of appliance purchases, 987 data analysis, 984, 987 stock portfolios, 988 of summer session attendance, 987 of TV sets in a house, 1006

Temperature

of air parcel, 955 body, 29, 133 conversion of, 410, 422 cooling time of pizza, 486 cricket chirp rate and, 311 Fahrenheit from Celsius conversion, 87 measuring, 180–181 after midnight, 341 monthly, 595–596, 602 relationship between scales, 259 sinusoidal function from, 591–592 of skillet, 500 warming time of beer stein, 487 wind chill factor, 501

Time

for beer stein to warm, 487 for block to slide down inclined plane, 539 Ferris Wheel rider height as function of, 633 to go from an island to a town, 265 hours of daylight, 400–401, 505, 593–594, 597, 604, 618 for pizza to cool, 486 for rescue at sea, 146 of sunrise, 518, 618 of trip, 529, 541

Transportation

deicing salt, 624 Niagara Falls Incline Railway, 680

Travel. See also Air travel; Navigation

bearing, 715 drivers stopped by the police, 503 driving to school, 192 parking at O'Hare International Airport, 245

Volume

of gasoline in tank, 80 of ice in skating rink, 270 of water in cone, 265

Weapons

artillery, 315, 624 cannons, 320

Weather

atmospheric pressure, 437, 451
avoiding a tropical storm, 697
cooling air, 955
hurricanes, 341, 595
lightning and thunder, 145
lightning strikes, 807–808, 810
probability of rain, 1002
rainfall measurement, 772
relative humidity, 438
weather satellites, 187
wind chill, 246–247, 501

Work, 770

computing, 770, 771, 775 constant rate jobs, 936 GPA and, 103 pulling a wagon, 770 ramp angle, 772 wheelbarrow push, 763 working together, 140, 142, 146

Review



A Look Ahead •••

Chapter R, as the title states, contains review material. Your instructor may choose to cover all or part of it as a regular chapter at the beginning of your course or later as a just-in-time review when the content is required. Regardless, when information in this chapter is needed, a specific reference to this chapter will be made so you can review.

Outline

- R.1 Real Numbers
- R.2 Algebra Essentials
- **R.3** Geometry Essentials
- **R.4** Polynomials
- **R.5** Factoring Polynomials
- **R.6** Synthetic Division
- **R.7** Rational Expressions
- **R.8** *n*th Roots; Rational Exponents

R.1 Real Numbers

PREPARING FOR THIS TEXT Before getting started, read "To the Student" at the front of this text.

OBJECTIVES 1 Work with Sets (p. 2)

- 2 Classify Numbers (p. 4)
- 3 Evaluate Numerical Expressions (p. 8)
- 4 Work with Properties of Real Numbers (p. 9)

1 Work with Sets

A set is a well-defined collection of distinct objects. The objects of a set are called its elements. By well-defined, we mean that there is a rule that enables us to determine whether a given object is an element of the set. If a set has no elements, it is called the **empty set**, or **null set**, and is denoted by the symbol \emptyset .

For example, the set of **digits** consists of the collection of numbers 0, 1, 2, 3, 4, 5, 6, 7, 8, and 9. If we use the symbol D to denote the set of digits, then we can write

$$D = \{0, 1, 2, 3, 4, 5, 6, 7, 8, 9\}$$

In this notation, the braces { } are used to enclose the objects, or **elements**, in the set. This method of denoting a set is called the **roster method**. A second way to denote a set is to use **set-builder notation**, where the set D of digits is written as



Read as "D is the set of all x such that x is a digit."

EXAMPLE I

Using Set-builder Notation and the Roster Method

- (a) $E = \{x | x \text{ is an even digit}\} = \{0, 2, 4, 6, 8\}$
- (b) $O = \{x | x \text{ is an odd digit}\} = \{1, 3, 5, 7, 9\}$

Because the elements of a set are distinct, we never repeat elements. For example, we would never write $\{1, 2, 3, 2\}$; the correct listing is $\{1, 2, 3\}$. Because a set is a collection, the order in which the elements are listed is immaterial. {1, 2, 3}, $\{1,3,2\}$, $\{2,1,3\}$, and so on, all represent the same set.

If every element of a set A is also an element of a set B, then A is a **subset** of B, which is denoted $A \subseteq B$. If two sets A and B have the same elements, then A equals B, which is denoted A = B.

For example,
$$\{1, 2, 3\} \subseteq \{1, 2, 3, 4, 5\}$$
 and $\{1, 2, 3\} = \{2, 3, 1\}$.

DEFINITION

If A and B are sets, the **intersection** of A with B, denoted $A \cap B$, is the set consisting of elements that belong to both A and B. The **union** of A with B, denoted $A \cup B$, is the set consisting of elements that belong to either A or B, or both.

EXAMPLE 2

Finding the Intersection and Union of Sets

Let
$$A = \{1, 3, 5, 8\}, B = \{3, 5, 7\}, \text{ and } C = \{2, 4, 6, 8\}.$$
 Find:

- (a) $A \cap B$ (b) $A \cup B$ (c) $B \cap (A \cup C)$

3

- (a) $A \cap B = \{1, 3, 5, 8\} \cap \{3, 5, 7\} = \{3, 5\}$
- (b) $A \cup B = \{1, 3, 5, 8\} \cup \{3, 5, 7\} = \{1, 3, 5, 7, 8\}$
- (c) $B \cap (A \cup C) = \{3, 5, 7\} \cap [\{1, 3, 5, 8\} \cup \{2, 4, 6, 8\}]$ = $\{3, 5, 7\} \cap \{1, 2, 3, 4, 5, 6, 8\} = \{3, 5\}$

Now Work PROBLEM 15

Usually, in working with sets, we designate a **universal set** U, the set consisting of all the elements that we wish to consider. Once a universal set has been designated, we can consider elements of the universal set not found in a given set.

DEFINITION

If A is a set, the **complement** of A, denoted \overline{A} , is the set consisting of all the elements in the universal set that are not in A.*

EXAMPLE 3

Finding the Complement of a Set

If the universal set is $U = \{1, 2, 3, 4, 5, 6, 7, 8, 9\}$ and if $A = \{1, 3, 5, 7, 9\}$, then $\overline{A} = \{2, 4, 6, 8\}.$

It follows from the definition of complement that $A \cup \overline{A} = U$ and $A \cap \overline{A} = \emptyset$. Do you see why?



Now Work PROBLEM 19

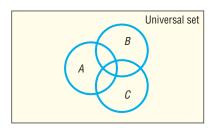
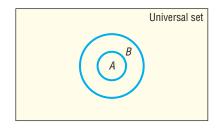


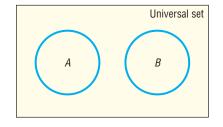
Figure 1 Venn diagram

It is often helpful to draw pictures of sets. Such pictures, called **Venn diagrams**, represent sets as circles enclosed in a rectangle, which represents the universal set. Such diagrams often help us to visualize various relationships among sets. See Figure 1.

If we know that $A \subseteq B$, we might use the Venn diagram in Figure 2(a). If we know that A and B have no elements in common—that is, if $A \cap B = \emptyset$ —we might use the Venn diagram in Figure 2(b). The sets A and B in Figure 2(b) are said to be disjoint.

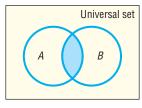


(a) $A \subseteq B$ subset

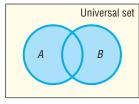


(b) $A \cap B = \emptyset$ disjoint sets

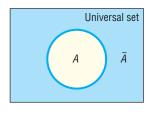
Figures 3(a), 3(b), and 3(c) use Venn diagrams to illustrate the definitions of intersection, union, and complement, respectively.



(a) $A \cap B$ intersection



(b) $A \cup B$



(c) \bar{A} complement

Figure 2

Figure 3

^{*}Some books use the notation A' for the complement of A.

2 Classify Numbers

It is helpful to classify the various kinds of numbers that we deal with as sets. The **counting numbers**, or **natural numbers**, are the numbers in the set $\{1, 2, 3, 4, \ldots\}$. (The three dots, called an **ellipsis**, indicate that the pattern continues indefinitely.) As their name implies, these numbers are often used to count things. For example, there are 26 letters in our alphabet; there are 100 cents in a dollar. The **whole numbers** are the numbers in the set $\{0, 1, 2, 3, \ldots\}$ —that is, the counting numbers together with 0. The set of counting numbers is a subset of the set of whole numbers.

DEFINITION

The **integers** are the set of numbers $\{..., -3, -2, -1, 0, 1, 2, 3, ...\}$.

These numbers are useful in many situations. For example, if your checking account has \$10 in it and you write a check for \$15, you can represent the current balance as -\$5.

Each time we expand a number system, such as from the whole numbers to the integers, we do so in order to be able to handle new, and usually more complicated, problems. The integers enable us to solve problems requiring both positive and negative counting numbers, such as profit/loss, height above/below sea level, temperature above/below 0° F, and so on.

But integers alone are not sufficient for *all* problems. For example, they do not answer the question "What part of a dollar is 38 cents?" To answer such a question, we enlarge our number system to include *rational numbers*. For example, $\frac{38}{100}$ answers the question "What part of a dollar is 38 cents?"

DEFINITION

A **rational number** is a number that can be expressed as a quotient $\frac{a}{b}$ of two integers. The integer a is called the **numerator**, and the integer b, which cannot be 0, is called the **denominator**. The rational numbers are the numbers in the set $\left\{x \middle| x = \frac{a}{b}$, where a, b are integers and $b \neq 0\right\}$.

Examples of rational numbers are $\frac{3}{4}$, $\frac{5}{2}$, $\frac{0}{4}$, $-\frac{2}{3}$, and $\frac{100}{3}$. Since $\frac{a}{1} = a$ for any integer a, it follows that the set of integers is a subset of the set of rational numbers. Rational numbers may be represented as **decimals**. For example, the rational numbers $\frac{3}{4}$, $\frac{5}{2}$, $-\frac{2}{3}$, and $\frac{7}{66}$ may be represented as decimals by merely carrying out the indicated division:

$$\frac{3}{4} = 0.75$$
 $\frac{5}{2} = 2.5$ $-\frac{2}{3} = -0.666... = -0.\overline{6}$ $\frac{7}{66} = 0.1060606... = 0.1\overline{06}$

Notice that the decimal representations of $\frac{3}{4}$ and $\frac{5}{2}$ terminate, or end. The decimal representations of $-\frac{2}{3}$ and $\frac{7}{66}$ do not terminate, but they do exhibit a pattern of repetition. For $-\frac{2}{3}$, the 6 repeats indefinitely, as indicated by the bar over the 6; for $\frac{7}{66}$, the block 06 repeats indefinitely, as indicated by the bar over the 06. It can be shown that every rational number may be represented by a decimal that either terminates or is nonterminating with a repeating block of digits, and vice versa.

On the other hand, some decimals do not fit into either of these categories. Such decimals represent **irrational numbers**. Every irrational number may be represented by a decimal that neither repeats nor terminates. In other words, irrational numbers cannot be written in the form $\frac{a}{b}$, where a, b are integers and $b \neq 0$.

5

Irrational numbers occur naturally. For example, consider the isosceles right triangle whose legs are each of length 1. See Figure 4. The length of the hypotenuse is $\sqrt{2}$, an irrational number.

Also, the number that equals the ratio of the circumference C to the diameter d of any circle, denoted by the symbol π (the Greek letter pi), is an irrational number. See Figure 5.



Figure 4



Figure 5 $\pi = rac{C}{d}$

DEFINITION

The set of **real numbers** is the union of the set of rational numbers with the set of irrational numbers.

Figure 6 shows the relationship of various types of numbers.*

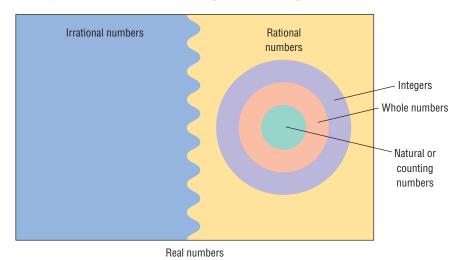


Figure 6

EXAMPLE 4

Classifying the Numbers in a Set

List the numbers in the set

 $\left\{-3, \frac{4}{3}, 0.12, \sqrt{2}, \pi, 10, 2.151515... \text{ (where the block 15 repeats)}\right\}$

that are

- (a) Natural numbers
- (b) Integers
- (c) Rational numbers

- (d) Irrational numbers
- (e) Real numbers

Solution

- (a) 10 is the only natural number.
- (b) -3 and 10 are integers.
- (c) $-3, 10, \frac{4}{3}, 0.12, \text{ and } 2.151515...$ are rational numbers.
- (d) $\sqrt{2}$ and π are irrational numbers.
- (e) All the numbers listed are real numbers.



Approximations

Every decimal may be represented by a real number (either rational or irrational), and every real number may be represented by a decimal.

In practice, the decimal representation of an irrational number is given as an approximation. For example, using the symbol \approx (read as "approximately equal to"), we can write

$$\sqrt{2} \approx 1.4142 \quad \pi \approx 3.1416$$

In approximating decimals, we either *round off* or *truncate* to a given number of decimal places.* The number of places establishes the location of the *final digit* in the decimal approximation.

Truncation: Drop all of the digits that follow the specified final digit in the decimal.

Rounding: Identify the specified final digit in the decimal. If the next digit is 5 or more, add 1 to the final digit; if the next digit is 4 or less, leave the final digit as it is. Then truncate following the final digit.

EXAMPLE 5 App

Approximating a Decimal to Two Places

Approximate 20.98752 to two decimal places by

- (a) Truncating
- (b) Rounding

Solution

For 20.98752, the final digit is 8, since it is two decimal places from the decimal point.

- (a) To truncate, we remove all digits following the final digit 8. The truncation of 20.98752 to two decimal places is 20.98.
- (b) The digit following the final digit 8 is the digit 7. Since 7 is 5 or more, we add 1 to the final digit 8 and truncate. The rounded form of 20.98752 to two decimal places is 20.99.

EXAMPLE 6

Approximating a Decimal to Two and Four Places

	Rounded to Two Decimal	Rounded to Four Decimal	Truncated to Two Decimal	Truncated to Four Decimal
Number	Places	Places	Places	Places
(a) 3.14159	3.14	3.1416	3.14	3.1415
(b) 0.056128	0.06	0.0561	0.05	0.0561
(c) 893.46125	893.46	893.4613	893.46	893.4612



Now Work Problem 29

Calculators

Calculators are incapable of displaying decimals that contain a large number of digits. For example, some calculators are capable of displaying only eight digits. When a number requires more than eight digits, the calculator either truncates or rounds.

^{*} Sometimes we say "correct to a given number of decimal places" instead of "truncate."

To see how your calculator handles decimals, divide 2 by 3. How many digits do you see? Is the last digit a 6 or a 7? If it is a 6, your calculator truncates; if it is a 7, your calculator rounds.

There are different kinds of calculators. An **arithmetic** calculator can only add, subtract, multiply, and divide numbers; therefore, this type is not adequate for this course. **Scientific** calculators have all the capabilities of arithmetic calculators and also contain **function keys** labeled ln, log, sin, cos, tan, x^y , inv, and so on. As you proceed through this text, you will discover how to use many of the function keys. **Graphing** calculators have all the capabilities of scientific calculators and contain a screen on which graphs can be displayed.

For those who have access to a graphing calculator, we have included comments, examples, and exercises marked with a [3], indicating that a graphing calculator is required. We have also included an appendix that explains some of the capabilities of a graphing calculator. The [3] comments, examples, and exercises may be omitted without loss of continuity, if so desired.

Operations

In algebra, we use letters such as x, y, a, b, and c to represent numbers. The symbols used in algebra for the operations of addition, subtraction, multiplication, and division are $+, -, \cdot$, and /. The words used to describe the results of these operations are **sum**, **difference**, **product**, and **quotient**. Table 1 summarizes these ideas.

Table 1

Operation	Symbol	Words
Addition	a + b	Sum: a plus b
Subtraction	a - b	Difference: a minus b
Multiplication	$a \cdot b$, $(a) \cdot b$, $a \cdot (b)$, $(a) \cdot (b)$, ab , $(a)b$, $a(b)$, $(a)(b)$	Product: a times b
Division	a/b or $\frac{a}{b}$	Quotient: <i>a</i> divided by <i>b</i>

In algebra, we generally avoid using the multiplication sign \times and the division sign \div so familiar in arithmetic. Notice also that when two expressions are placed next to each other without an operation symbol, as in ab, or in parentheses, as in (a)(b), it is understood that the expressions, called **factors**, are to be multiplied.

We also prefer not to use mixed numbers in algebra. When mixed numbers are used, addition is understood; for example, $2\frac{3}{4}$ means $2+\frac{3}{4}$. In algebra, use of a mixed number may be confusing because the absence of an operation symbol between two terms is generally taken to mean multiplication. The expression $2\frac{3}{4}$ is therefore written instead as 2.75 or as $\frac{11}{4}$.

The symbol =, called an **equal sign** and read as "equals" or "is," is used to express the idea that the number or expression on the left of the equal sign is equivalent to the number or expression on the right.

EXAMPLE 7 Writing Statements Using Symbols

- (a) The sum of 2 and 7 equals 9. In symbols, this statement is written as 2 + 7 = 9.
- (b) The product of 3 and 5 is 15. In symbols, this statement is written as $3 \cdot 5 = 15$.

3 Evaluate Numerical Expressions

Consider the expression $2 + 3 \cdot 6$. It is not clear whether we should add 2 and 3 to get 5, and then multiply by 6 to get 30; or first multiply 3 and 6 to get 18, and then add 2 to get 20. To avoid this ambiguity, we have the following agreement.

In Words Multiply first, then add

We agree that whenever the two operations of addition and multiplication separate three numbers, the multiplication operation will always be performed first, followed by the addition operation.

For $2 + 3 \cdot 6$, then, we have

$$2 + 3 \cdot 6 = 2 + 18 = 20$$

EXAMPLE 8 Finding the Value of an Expression

Evaluate each expression.

(a)
$$3 + 4.5$$

(b)
$$8 \cdot 2 + 1$$

(c)
$$2 + 2 \cdot 2$$

Solution

(a)
$$3 + 4 \cdot 5 = 3 + 20 = 23$$

(a)
$$3+4\cdot 5=3+20=23$$
 (b) $8\cdot 2+1=16+1=17$
Multiply first Multiply first

(c)
$$2 + 2 \cdot 2 = 2 + 4 = 6$$

Now Work PROBLEM 53

When we want to indicate adding 3 and 4 and then multiplying the result by 5, we use parentheses and write $(3 + 4) \cdot 5$. Whenever parentheses appear in an expression, it means "perform the operations within the parentheses first!"

EXAMPLE 9 Finding the Value of an Expression

(a)
$$(5+3) \cdot 4 = 8 \cdot 4 = 32$$

(b)
$$(4+5) \cdot (8-2) = 9 \cdot 6 = 54$$

When we divide two expressions, as in

$$\frac{2+3}{4+8}$$

it is understood that the division bar acts like parentheses; that is,

$$\frac{2+3}{4+8} = \frac{(2+3)}{(4+8)}$$

Rules for the Order of Operations

- 1. Begin with the innermost parentheses and work outward. Remember that in dividing two expressions, we treat the numerator and denominator as if they were enclosed in parentheses.
- 2. Perform multiplications and divisions, working from left to right.
- 3. Perform additions and subtractions, working from left to right.

9

Finding the Value of an Expression

Evaluate each expression.

(a)
$$8 \cdot 2 + 3$$

(b)
$$5 \cdot (3 + 4) + 2$$

(c)
$$\frac{2+5}{2+4\cdot7}$$

(d)
$$2 + [4 + 2 \cdot (10 + 6)]$$

Solution

(a)
$$8 \cdot 2 + 3 = 16 + 3 = 19$$

Multiply first

(b)
$$5 \cdot (3+4) + 2 = 5 \cdot 7 + 2 = 35 + 2 = 37$$

Parentheses first Multiply before adding

(c)
$$\frac{2+5}{2+4\cdot7} = \frac{2+5}{2+28} = \frac{7}{30}$$

(d)
$$2 + [4 + 2 \cdot (10 + 6)] = 2 + [4 + 2 \cdot (16)]$$

= $2 + [4 + 32] = 2 + [36] = 38$

(2+5)/(2+4*7)

Be careful if you use a calculator. For Example 10(c), you need to use parentheses. See Figure 7.* If you don't, the calculator will compute the expression

$$2 + \frac{5}{2} + 4 \cdot 7 = 2 + 2.5 + 28 = 32.5$$

giving a wrong answer.

Now Work PROBLEMS 59 AND 67

Figure 7

Work with Properties of Real Numbers

The equal sign is used to mean that one expression is equivalent to another. Four important properties of equality are listed next. In this list, a, b, and c represent real numbers.

- **1.** The **reflexive property** states that a number equals itself; that is, a = a.
- **2.** The symmetric property states that if a = b, then b = a.
- **3.** The transitive property states that if a = b and b = c, then a = c.
- **4.** The **principle of substitution** states that if a = b, then we may substitute b for a in any expression containing a.

Now, let's consider some other properties of real numbers.

EXAMPLE 11

Commutative Properties

(a)
$$3 + 5 = 8$$

$$5 + 3 = 8$$

(b)
$$2 \cdot 3 = 6$$

$$3 \cdot 2 = 6$$

$$3 + 5 = 5 + 3$$

$$2 \cdot 3 = 3 \cdot 2$$

This example illustrates the **commutative property** of real numbers, which states that the order in which addition or multiplication takes place does not affect the final result.

^{*} Notice that we converted the decimal to its fraction form. Another option, when using a TI-84 Plus C, is to use the fraction template under the MATH button to enter the expression as it appears in Example 10(c). Consult your manual to see how to enter such expressions on your calculator.